



Austin Energy Climate Protection Plan

Presentation for the Resource Management Commission July 19, 2011 By Todd Shaw Environmental Services Manager





Departmental GHG Footprint



What is in?

- Office buildings
- Warehouses
- Service centers
- Fleet



What is out?

- Power plants
- Purchased power
- Chillers
- Electrical equipment (SF₆)



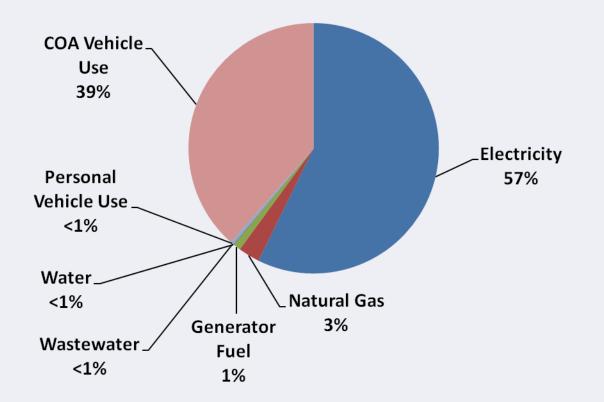








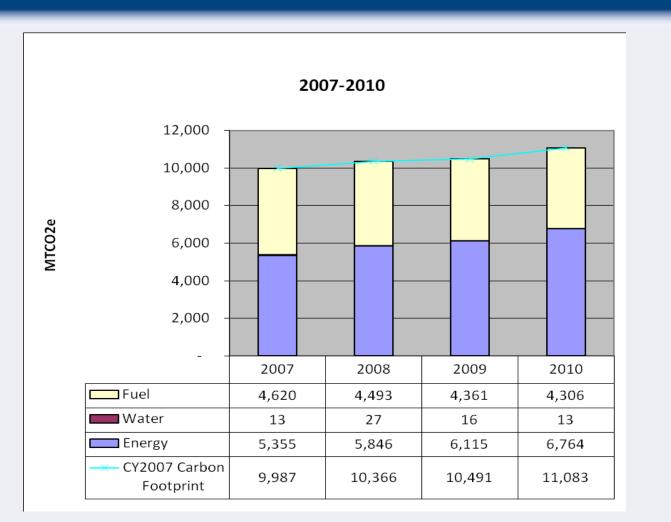
2010 = 11,083 MTCO2e





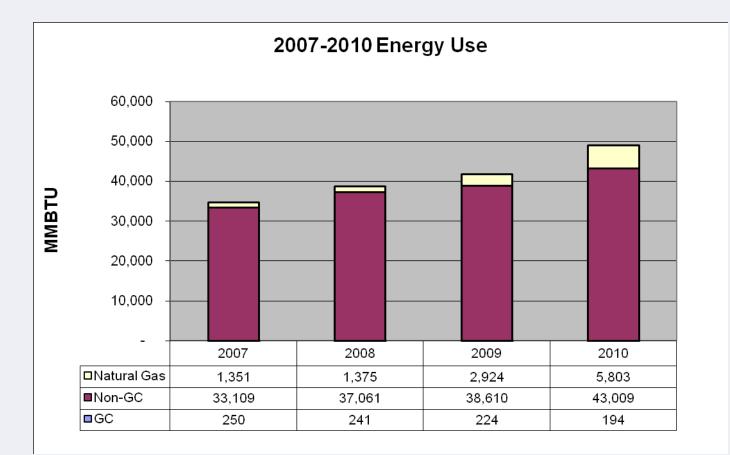








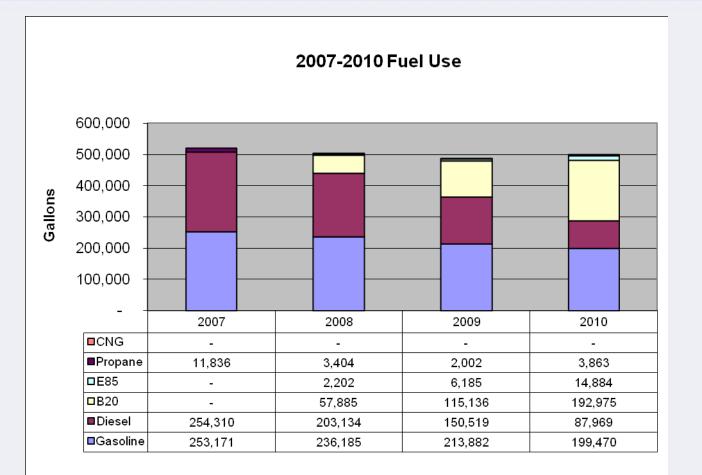
Departmental GHG Footprint



AUSTIN



Departmental GHG Footprint









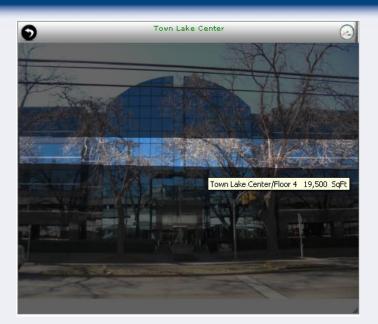


- Installed NightWatchman power management program on 1600 computers - \$26,000 annual savings
- Replaced 1800 CRT monitors with LCD monitors -\$57,000 annual savings
- Replaced Xerox copier/printers with Ricoh brand -40% more energy efficient and saved \$2 million
- **90%** of AE IT assets meet Energy Star 5.0 and EPEAT gold/silver certification standards
- Purchased electronic faxing software, *RightFax*



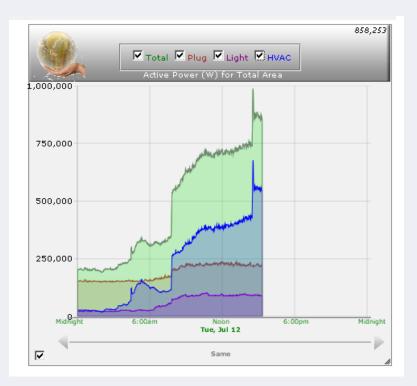
Current Activities Smarte Building





Used to increase awareness of energy reductions from load shedding events, more efficient IT assets, and personal office equipment restrictions

- Real-time monitoring
- Sub-metering for floor areas
- Accessible to all AE employees





Current Activities Hybrid Utility Trucks





 Hydraulics are battery operated

- Three bucket trucks and two heavy duty underground trucks
- Eaton electric hybrid power system – like the *Prius*
- Great for vehicles that travel short ranges with frequent start/stops and prolonged idling



Current Activities Recycling



- Purchased Single stream recycling containers
- Increased awareness with signage and Safety meeting presentations
- Started cardboard recycling at service











FY2012 Activities

- Track energy use at facilities using EPA's *Energy Portfolio Manager*
- Decrease load from personal appliances and small electronics
- Join Austin Water's new 3C Business Challenge for each AE-owned facility
- Work with Purchasing to develop Green purchasing guidelines
- Increase awareness of ACPP and other existing programs and policies





Challenges

- Assigning roles for business case development and performance tracking
- Accurately calculating carbon footprint data
- Balancing GHG reductions and longer term benefits with current spending constraints







- Focus on overall reductions in energy use, water use, fuel use, and waste through
 - Continued education and awareness
 - Coordination with other workgroups (Fleet, Demand Side Management, Purchasing)
- Increase use of data to measure and monitor GHG reductions