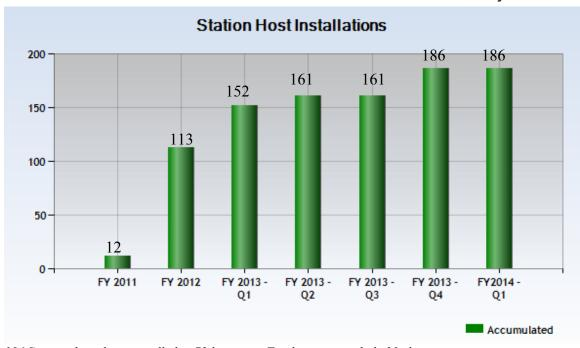


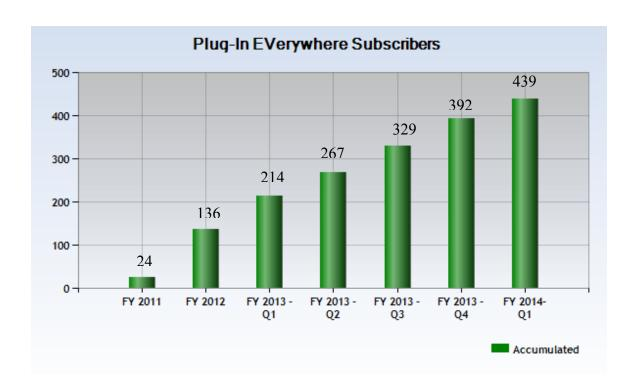
Austin Energy Electric Vehicle Quarterly Report Q4 – FY 2013 (Oct - Dec 2013)

Plug-In EVerywhere™

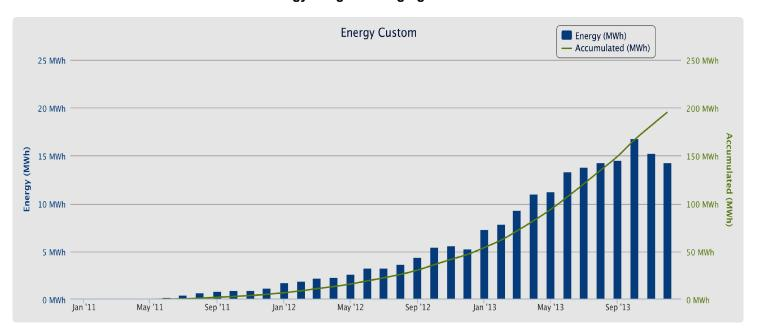
Public Charging Program



186 Stations have been installed at 72 locations. Total stations include 20 charging stations installed at Austin Bergstrom International Airport for fleet vehicles in Q4-2013



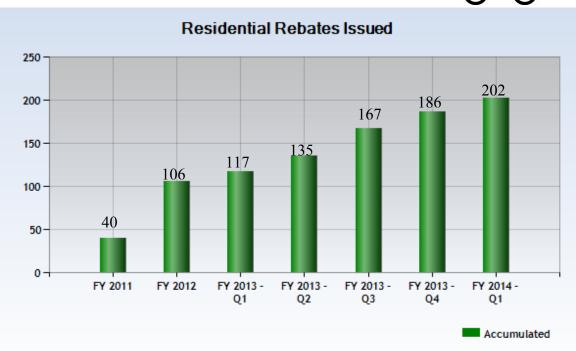
Energy Usage – Charging Stations



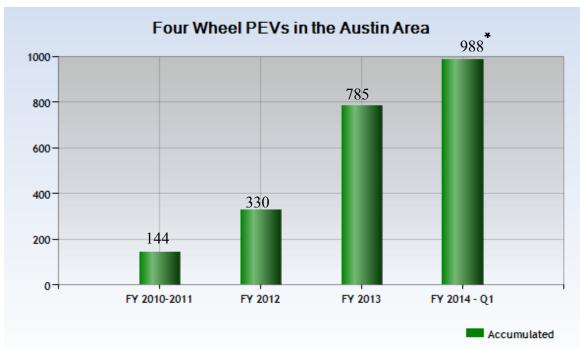
195.613 MWh consumed through 34,100 charging sessions since program inception. Data provided by ChargePoint Station Manager

Plug-In Partners Home Rebate Program



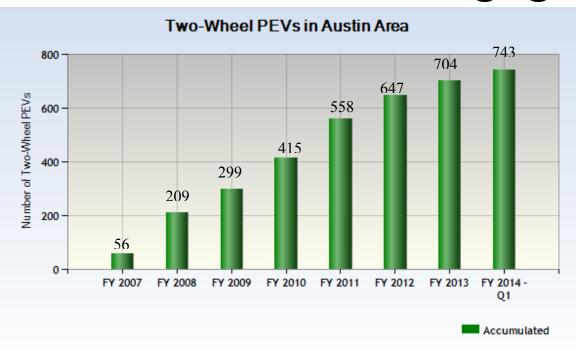


Total Participation	Current Fiscal YTD	Since Program Inception
Number of Rebates Issued	16	202
Average Rebate Amount	\$1001	\$1,087
Total Rebate \$	\$16, 014	\$219,507



Data provided quarterly from General Motors and Oceanus Automotive. Vehicle counts include COA and private fleet. * As of CY2013 – Q2, data provided from Tesla gallery at The Domain is included





Participants from Central TX Clean Cities Rebate Program, City Cycle Fleet, and Austin Energy Electric Ride Program