



Affordable Housing Bond Program Overview

City Council Housing and Planning Committee August 2017

Presentation by: Neighborhood Housing and Community Development Department

Presentation Highlights

- Definitions
- Overview of Affordable Housing Bond
 Program
- Funding Needs & Investment
- 2018 Bond Development

What is Affordable Housing?

Affordable Housing:

Housing in which the occupant(s) is/are paying no more than 30 percent of his or her income for gross housing costs and no more than 45 percent of his or her income including transportation.



Definition from the U.S. Department of Housing and Urban Development (HUD)



Imagine Austin Household Affordability (Priority Program #6):

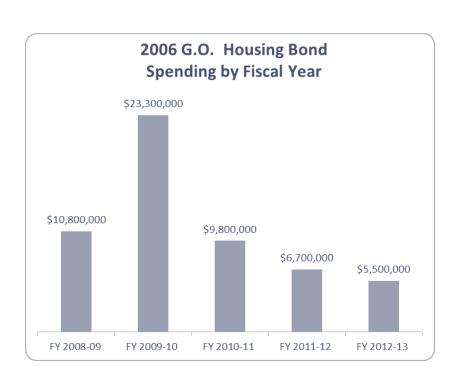
Household affordability is about the costs of housing, utilities, taxes and transportation.

Definition from Imagine Austin Comprehensive Plan

Media Famil Incom	y Household	4 Person Household	Affordable Monthly Rent
30%	\$16,350	\$24,300	\$408-\$607
50%	\$27,250	\$38,900	\$681-\$972
80%	\$43,600	\$62,250	\$1,090-\$1,556
Per HUD as	of March 2016 for the Austin-Round	Rock Metropolitan Statistical A	(MSA)



2006 Bond Proposition Highlights



Rental	Amount	Units
Very Low Income Persons/ Families	\$21.5	869
Workforce/ Family Housing	\$11.2	529
Persons with Mental Disabilities	\$3.3	61
Senior Housing	\$3.0	108
Children	\$1.9	42
Mobility Disability	\$0.8	70
Subtotal: Rental	\$41.7	1,679
Homeownership	Amount	Units
\$4.6M – Repairs; \$8.7M – Buyers	\$13.3	914
Subtotal: Affordable Units	\$55.0	2,593
TOTAL – All Units		3,417
Balance Remaining from \$55.0M	\$0.0	

4

2013 Affordable Housing General Obligation Bond Language

- 2013 Bond Language: The issuance of \$65,000,000 affordable housing bonds and notes for constructing, renovating, improving, and equipping affordable housing for low- income persons and families; acquiring land and interests in land and property necessary to do so; and funding affordable housing programs as may be permitted by law; and the levy of a tax sufficient to pay for the bonds and notes.
- Further Description: If approved, this proposition would allow the City to partner with organizations to utilize funds for affordable rental and ownership housing and preservation of existing affordable housing. Eligibility for the programs and assistance that would be funded by this proposition, if approved, is based on income. Depending on the program and the needs of the household, an Austin family of four earning \$58,550 or less annually in 2013 could qualify for funding. Funding is also anticipated to support very low income households earning \$36,600 or less annually in 2013 for a family of four.

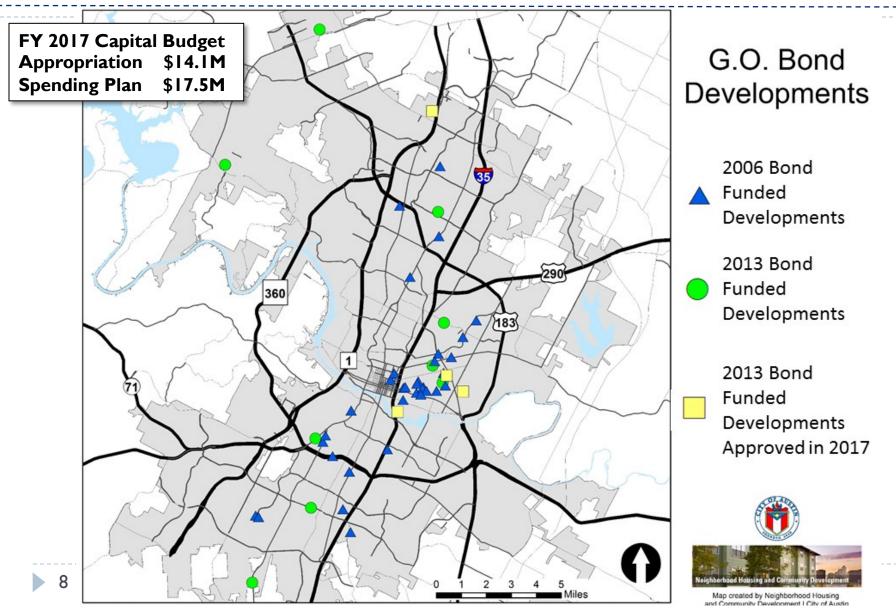
2013 Affordable Housing Bond Program

- November 5, 2013, Austin voters approved \$65M in bond funding for affordable housing Proposition.
- Three main investment areas:
 - I. Rental Housing Development Assistance
 - 2. Home Ownership Programs
 - 3. Home Repair Programs
- 2013 Bond Program based on 6 year assumption (2013-2019)

2013 Spending Plan

- January 23, 2014, Council approved a Capital Budget Amendment to appropriate \$15M to begin implementation in FY13-14.
- Appropriation of \$10M/year from FY2015-FY2019
- Populations served through the Bond Program include:
 - Veterans
 - Seniors
 - Chronically Homeless
 - Families with Children
 - Persons with Disabilities

Overview of Bond Funded Developments



2013 Affordable Housing Bond Overview

Project Name	2013 G.O. Bond Funding Amount (millions)	Leveraged Amount (millions)	Total Project Cost (millions)	G.O. Amount Per Unit	Afford. Period (years)	Total Units	<=50% MFI Units
Cross Creek Apartments	\$2.0	\$19.9	\$21.8	\$15 K	40	200	130
Housing First Oak Springs	\$3.0	\$9.6	\$12.6	\$60 K	40	50	50
Live Oak Trails	\$1.8	\$13.2	\$15.0	\$30 K	40	58	58
Bluebonnet Studios	\$3.7	\$16.6	\$20.3	\$35 K	40	107	107
Lakeline Station	\$3.0	\$23.5	\$26.5	\$39 K	40	128	77
Cardinal Point Apartments	\$2.6	\$17.4	\$20.0	\$36 K	40	120	72
Jeremiah Housing	\$2.0	\$7.3	\$9.3	\$57 K	99	35	35
The Rail at MLK Jr. Station	\$2.5	\$30.0	\$32.5	\$43 K	40	225	58
Aldrich 51 Apartments	\$2.0	\$33.7	\$35.7	\$32 K	40	240	63
Garden Terrace Phase 3	\$1.2	\$1.5	\$2.7	\$60 K	40	20	20
LaMadrid Apartments	\$3.3	\$17.1	\$20.4	\$77 K	40	95	43
The Chicon	\$1.0	\$11.7	\$12.7	\$23 K	œ	43	0
Govalle Terrace	\$1.2	\$14.8	\$16.0	\$12 K	30	97	35
RBJ Rehab & New Construction	\$3.0	\$76.6	\$79.6	\$6 K	40	501	270
Elysium	\$2.1	\$24.0	\$26.1	\$25 K	30	85	36
Total Funded/Approved to date ₉ Total Bond Funds		\$316.4	\$351.6	\$17.5 K*		2,004	1,054
Remaining Bond Funds	Is \$29.8 *Total GO Bonds ÷ Total Units						

2013 Housing Bond Program







Bluebonnet Studios S. Lamar Blvd.







Jeremiah Housing Moody Campus





Lakeline Station Apartments Rutledge Spur

2013 Housing Bond Program



First Ever Housing-First Development for the Chronically Homeless: Austin Travis County Integral Care Permanent Supportive Housing facility

- Supports the City Council goal to create 400 Permanent Supportive Housing (PSH) units over the next four years to house people experiencing homelessness.
- Social services funding will be committed at a later date through a Health and Human Services Department social services contract.



Community Values

- Prevent Households From Being Priced Out of Austin
- Foster Equitable Communities
- Invest in Housing for Those Most in Need
- Create New and Affordable Housing Choices for All Austinites in All Parts of Austin
- Help Austinites Reduce their Household Costs



Wildflower Terrace 2006 GO Bond Affordable Housing - Mueller



Cost of the Affordable Rental Housing Gap




Cost of closing Austin's Affordable Housing Gap Today ≈ \$6.48 Billion for 48,000 unit gap

• Cost o Housi

Cost of closing Austin's Affordable Housing Gap 2025 ≈ \$11.18 Billion

- Calculation: \$135,000 (estimated construction cost) x 48,000 units = \$6.48 billion.
- Calculation: \$164,430 (estimated construction costs in 2015 dollars) x 68,000 units
 (continued rate of increases from 2008 through 2014) = \$11,18 billion
- (continued rate of increase from 2008 through 2014) = \$11.18 billion.
- Does not include land costs.

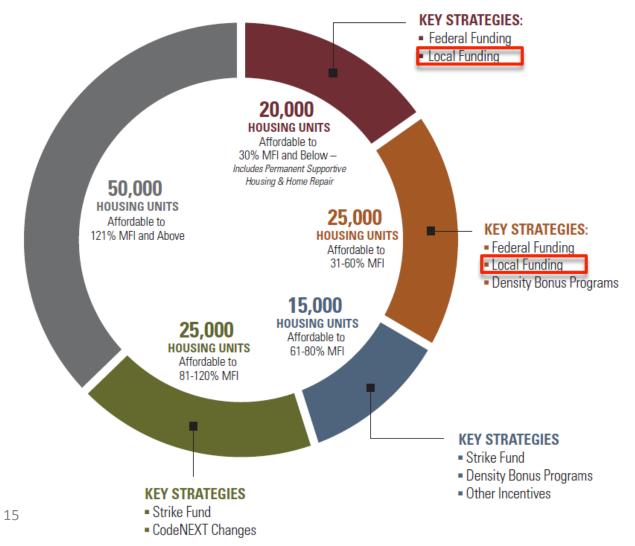




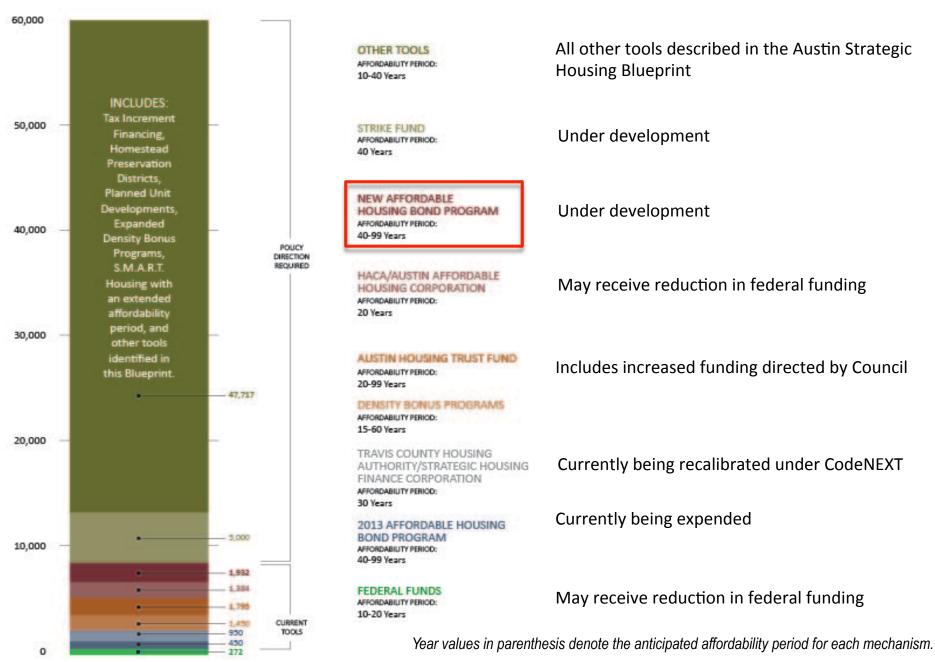
Proposed 10-Year Community Housing Goals

135,000 Housing Units in 10 Years:

60,000 at 80% MFI and below; and 75,000 at 80% MFI and above



Achieving 60,000 Affordable Units in 10 Years



Affordable Housing Goals

- Prioritized Preservation: Preserve 10,000 affordable housing units over 10 years
- Permanent Supportive Housing: Produce 50 Permanent Supportive Housing (PSH) units each year through 2018, with half of those units (25) being Housing First
- Each City Council District should contain:
 - Establish a 10% rental housing goal: At least 10% of rental housing units that are affordable to households earning at or below 30% Median Family Income (MFI) (\$24,300 or less for a 4 person household in 2016); and,
 - Establish a 25% ownership housing goal: At least 25% of ownership housing units that are affordable to households earning at or below 120% Median Family Income (MFI) (\$93,360 or less for a 4 person household in 2016)



2018 Bond Development Affordable Housing: \$85 million

- Home Ownership Program: \$18 million
- Rental Housing Development Assistance: \$39 million
- Home Repair Program: \$18
 million
- Land Acquisition: \$10 million



How to Leverage Outcomes With Additional Resources



More information

Þ

www.austintexas.gov/housing

Austin Notes: Subscribe online to receive housing-related information

Contact: NHCD: 512.974.3100 Rebecca Giello: <u>rebecca.giello@austintexas.gov</u>