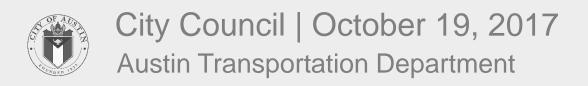


EQUITABLE.
PREDICTABLE.
TRANSPARENT.



### **Street Impact Fees**



### What are Street Impact Fees?

One-time fee for New Development

Calculation to determine the cost of growth for street infrastructure





## How do we calculate the "cost of growth for street infrastructure"?

- Project new growth for the next 10 years
  - Establish Service Areas within which a maximum impact fee is determined
  - Develop Land Use Assumptions and corresponding growth within each Service Area

 Project corresponding capacity needs to accommodate that growth within each Service Area





### Process for Adoption: This is the first step in a three step process





\*Any changes resulting from planning processes can be addressed in Phase 2.



#### **Service Areas**

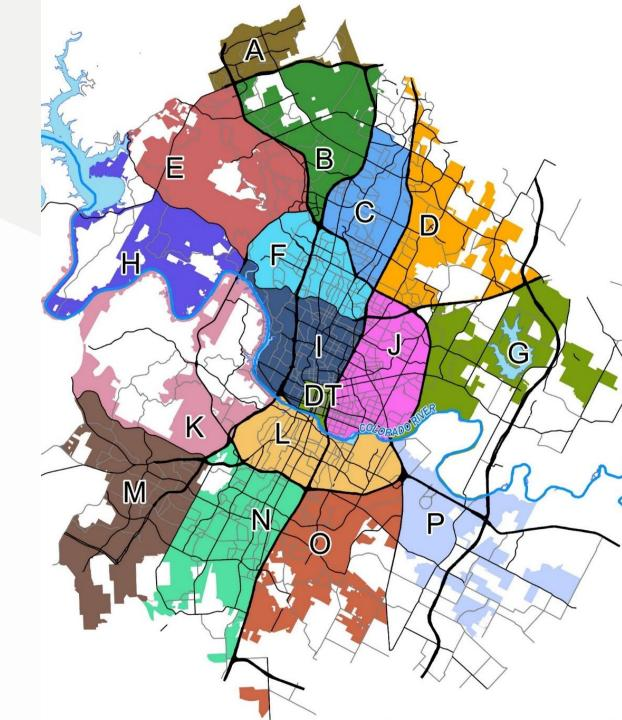
- Impact Fee Service Areas
  - Funds collected within a service area must be spent on projects within the same service area within 10 years
  - Water (Service Area: Citywide)
  - Sewer (Service Area: Citywide)
  - Street (Service Area: ~6 miles)
    - Limited to Corporate Limits for roadways; Cannot include ETJ





#### **Service Areas**

- Strategy
  - Geography & Transportation Characteristics
    - Colorado River
    - Hill Country
    - Downtown
    - Loop Theme
    - Highway Boundaries

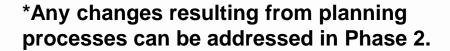




# Land Use Assumptions Citywide Results\*

	City - Residential (Dwelling Units)			City - Employment (Square Feet)			
	Single Family	Multi- Family	Total	Basic	Service	Retail	Total
2017 Base Year	179,259	224,030	403,289	72,071,000	125,112,000	79,359,000	276,488,000
2027 Projections	212,913	315,313	528,226	84,503,000	158,956,000	109,182,000	352,641,000
2017-2027 Projected Growth	33,654	91,283	124,937	12,486,000	33,844,000	29,823,000	76,153,000







# Impact Fee Advisory Committee (Council appointed)

- Meeting Dates
  - December 1, 2016
  - February 28, 2017
  - April 25, 2017
  - July 25, 2017
    - Recommended approval of Land Use Assumptions for 10-year growth
    - Recommended approval of Service Area Boundaries
- Anticipate 4-6 more meetings for Phase 2 & 3
  - Next Meeting will be Nov. 14, 2017



