

**To:** Zero Waste Advisory Commission

From: Ken Snipes

Director

**Austin Resource Recovery** 

Date: October 9, 2019

**Subject:** Director's Monthly Report to the Zero Waste Advisory Commission

#### **Encampment Garbage Collection (Violet Bag Pilot)**

Beginning the week of July 8<sup>th</sup>, Austin Resource Recovery (ARR) participated in a project along with Watershed Protection (WPD), the Office of Design and Delivery (ODD), Public Works (PW), Parks and Recreation Department (PARD), Integral Care PATH team, and Austin 311 to test a seven-week garbage collection pilot at four encampment sites around the city. The pilot sites included:

- Ohlen Road and Highway 183
- Cameron Road and Highway 183
- Cesar Chavez and Interstate 35
- Packsaddle Pass and Highway 71

Kiosks were installed at each site to mark the location for collection and violet-colored trash bags were distributed to the site residents. ARR crews removed bags from each of the sites weekly. Over the course of the pilot, ARR crews collected approximately 119 bags and over 500 pounds of trash. Collections at each site continues as the project team evaluates options for expansion.

#### **Downtown Receptacles Update**

Below are the cost savings of the Great Streets litter containers:

Tournnesol:	\$113,950 for a dual receptacle	\$95,900 for a single receptacle
Sitescape:	\$59,600 for a dual receptacle	\$50,850 for a single receptacle
Savings:	\$54,350 for the dual receptacle	\$45,050 for the single receptacle

ARR plans on purchasing 50 containers. A meeting was held with Public Works on September 30<sup>th</sup> about moving forward with the low bid (Sitescape).



ARR Solicitations Update
As of September 18, 2019
ZWAC Meeting October 9, 2019

#### **Upcoming Solicitations Under Development (in alphabetical order):**

- Post-Disaster Debris Removal Services: RFP Contractor to provide emergency debris removal services in accordance with the Federal Emergency Management Administration (FEMA) policies and guidelines. No existing contract.
- Post-Disaster Debris Monitoring Services: RFP Contractor to provide emergency field debris monitoring services
  to include management and accounting services for monitoring the recovery efforts of the City's Post Disaster
  Debris Removal Contractor. No existing contract.

#### Solicitations Expected to be Posted Within the Next 90 Days:

- Daily Drop-Off of Material Collected Through Dumpster or Roll-Off Service: IFB Contractor to receive daily collections of bulk materials from the City at their disposal facility or landfill. No existing contract.
- 2. <u>Dumpster Collection and Cleaning Services for the Central Business District:</u> <u>RFI</u>/IFB Contractor to provide trash, recycling, and compost dumpster collection, collection of bulk materials and area litter clean up in the Central Business District of Austin, Texas. <u>Link to current contract</u>.
- 3. Impact Study Economic Impact of Existing C&D Disposal and Diversion Rates on Household Affordability: RFQ Consultant to conduct a comprehensive, data driven benchmarking study of the economic impact of existing disposal and diversion rates on household affordability and an assessment of future markets for reuse of construction and demolition materials on or before April 2, 2020. This study is required by section 15-6-157 A of City Ordinance No. 20151119-098. No existing contract.
- 4. <u>Mattress Collection and Recycling Services:</u> RFP This is a new service needed as mattresses are currently collected through bulky collection and landfilled. <u>RFI 1500 SLW6000</u> was issued in July 2018 related to these services. That information is under review to establish a scope of work for solicitation. No existing contract.
- 5. Replacement Brooms for Sweepers: IFB Contractor to provide replacement brooms and accessories for ARR's Schwarze, Tennant, and Tymco sweepers on an as-needed basis. Link to current contract.
- 6. Routine Non-Residential (City facilities) Dumpster Collection Services: RFI/IFB Contractor to collect trash, recycling, brush, bulk, and compostable Materials from City of Austin facilities. Scope may also include special event and emergency service needs at City facilities on an as-needed basis. Link to current contract.
- 7. Vehicle Rapid Response Remediation Services: IFB Contractor to provide rapid response remediation services for spills resulting from accidents and equipment malfunctions that occur within ARR's vehicle fleet, to include containerizing and transporting the material from vehicle spills for recycling, waste treatment, and ultimate disposal. Spills associated with these incidents are primarily non-hazardous total petroleum hydrocarbons (TPH) and engine coolant. Link to current contract.

#### **Definitions:**

CCO (Capital Contracting Office): Administers the procurement of professional and construction services.

CO-OP (Cooperative Contract): A contract that has been competitively bid and issued by another government or purchasing alliance with the intention of sharing it with other governmental entities.

IFB (Invitation for Bid): Formal bidding documents inviting suppliers to submit pricing for goods or services.

RFI (Request for Information): Used to obtain industry input, feedback, or reactions from potential suppliers prior to issuing a solicitation.

RFQ (Request for Quotation). Informal request to suppliers to provide quotes on specific goods or services.

RFQS (Request for Qualifications): Formal solicitation used when qualifications are the main criteria for professional services.

RFP (Request for Proposals): Formal request for a supplier to provide a solution and cost estimate to a complex need.

#### **Published Solicitations:**

- Medical Health and Evaluation Program: RFQS 1500 EAD4003 Contractor to provide a medical and health evaluation program for applicants and employees potentially exposed to levels of hazardous materials, respiratory contaminants, noise, and other occupational health related conditions, as well as conduct medical and health evaluations for Commercial Driver's License holders to determine each driver's physical ability to operate a commercial vehicle. Current contract, NA140000170, is not available to the public. Current Contract expires on October 12, 2019. This solicitation was published on August 19, 2019 and closes on September 26, 2019.
- Recycling of Polyethylene (Plastic Film): RFQ 1500 SLW2000 This is being resolicited as an RFQ. Only one response was received with the IFB, and it did not meet the City's needs. The IFB solicitation was published on May 15, 2019 and closed on June 6, 2019. There was no previous contract. Contractor to pick up, transport, and recycle expanded polystyrene that ARR collects at the RRDOC. ARR collected approximately 15 tons of plastic film last year. This solicitation (RFQ) posted on September 13, 2019 and closes on October 3, 2019.
- 3. Residential Trash Dumpster Collection Services: IFB 1500 SLW1028 Contractor to collect, transport, process, dispose of, and clean-up trash materials generated by ARR residential customers located within the ARR service areas of Austin. ARR residential customers include single-family, duplex, triplex, and fourplex premises. This solicitation was posted on September 16, 2019 and closes on October 8, 2019. Link to current contract.
- 4. <u>Textiles Curbside Recycling: RFP 1500 SLW3004</u> Contractor to develop and implement an all-encompassing curbside soft textile recyclables collection services program that will not compete with charitable clothing donation centers. This solicitation was published on August 5, 2019 and has been extended to close on September 24, 2019. An RFI was previous posted for this service. <u>Link to current contract</u>.

#### **Solicitations in Evaluation or Negotiation:**

- Collection, Transportation, Processing, and Disposal of Hazardous Waste: IFB 1500 SLW1025 Contractor to collect, transport, process, and dispose of hazardous waste collected at the Recycle and Reuse Drop-off Center (RRDOC), as well as provide emergency response remediation services for hazardous and non-hazardous solid waste spills on City property. This solicitation was published on June 10, 2019 and closed on July 16, 2019.
- Flat Sheet Printing and Direct Mail Services: <u>IFB 1500 CRR1004REBID</u> Contractor to provide a variety of flat sheet printing and related services. This rebid was published on August 19, 2019 and closed on September 5, 2019. The <u>original solicitation</u> was published on May 27, 2019 and closed on June 13, 2019.
- 3. Organics Processing Services: IFB 1500 SLW1018 Contractor to provide complete organics processing, sorting, composting, and marketing services to include detailed data reporting to support the City's expanding residential curbside organic materials collection program. This solicitation was published on May 27, 2019 and closed on June 25, 2019.
- Trash and Recycling Receptacles for Downtown: IFB 1500 SLW1017 Contractor to provide trash and recycling
  containers that match receptacle design in the downtown Austin area, according to Great Streets Master Plan.
  This solicitation was published on March 4, 2019 and closed on March 21, 2019.

#### **Definitions:**

CCO (Capital Contracting Office): Administers the procurement of professional and construction services.

CO-OP (Cooperative Contract): A contract that has been competitively bid and issued by another government or purchasing alliance with the intention of sharing it with other governmental entities.

IFB (Invitation for Bid): Formal bidding documents inviting suppliers to submit pricing for goods or services.

RFI (Request for Information): Used to obtain industry input, feedback, or reactions from potential suppliers prior to issuing a solicitation.

RFQ (Request for Quotation). Informal request to suppliers to provide quotes on specific goods or services.

RFQS (Request for Qualifications): Formal solicitation used when qualifications are the main criteria for professional services.

RFP (Request for Proposals): Formal request for a supplier to provide a solution and cost estimate to a complex need.

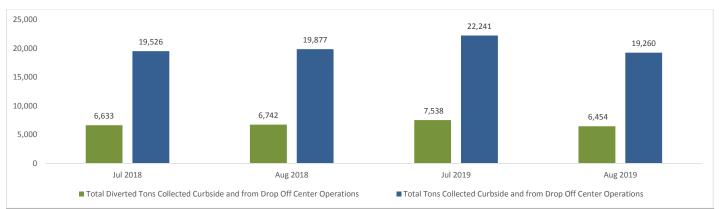
# Austin Resource Recovery Curbside Collection and Drop Off Center Operations

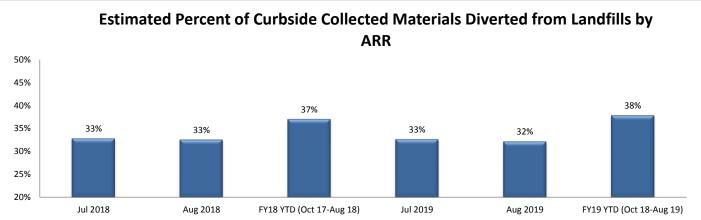
LAST FISCAL YEAR

**CURRENT FISCAL YEAR** 

		LASI		FISCAL YEAR		CURRENT FISCAL YEAR				
	Description of Services	FY 2017	FY 2018	Jul 2018	Aug 2018	FY18 YTD (Oct 17-Aug 18)	Jul 2019	Aug 2019	FY19 YTD (Oct 18-Aug 19)	FY 2019 Goal
	Tons of curbside Trash	131,815	128,829	10,660	10,777	119,210	11,623	10,413	120,393	134,253
	Tons of Curbside Bulk Disposed	11.179	10,231	1,199	1,262	9,681	1,929	1,292	10,560	11,227
9	HHW Operations Tons Disposed	471	528		,	494		,	482	
Disposed	·	47 1	320	53	56	494	46	58	402	451
Jisl	Estimated Tons of Curbside Recycling	0.474	40.040		4.040	0.740	4.405	4 0 4 0	40 707	40.070
] Si	Residuals*	9,471	10,642	980	1,040	9,718	1,105	1,043	10,787	10,670
Tons										
Ι'	Total Disposed Tons Collected Curbside and									
$\vdash$	from Drop Off Center Operations	152,936	150,230	12,893	13,135	139,104	14,703	12,806	142,222	156,601
*E	timated tons of curbside recycling processed b									
	Tons of curbside recycling	49,233	48,005	3,849	3,931	44,438	3,955	3,607	44,055	51,330
	RRC Tons Recycled/Reused	1,641	1,986	196	250	1,851	231	172	2,065	1,810
	RRC Tons of Brush Collected	1,142	1,505	127	140	1,364	181	206	2,424	2,250
	HHW Operations Tons recycled/reused	465	469	47	48	422	41	48	447	558
_	Tons of Drop Off Center Collections									
tec	Recycled/Reused	3,087	3,759	345	426	3,441	404	403	4,686	4,453
Diverted	Tons of Curbside Yard Trimmings	34,316	32,244	1,869	1,621	30,490	2,406	1,689	35,463	41,367
	Tons of Curbside Bulk Recycled	161	201	24	12	196	49	23	250	165
Tons	Tons of Curbside Brush Collected	7,367	6,292	504	725	5,766	660	675	5,862	7,900
ĭ	Tons of Curbside Textiles Collected	238	150	18	15	141	0	0	77	157
	Tons of Carts Recycled	197	154	0	0	128	16	34	166	175
	Total Diverted Tons Collected Curbside and	197	134	<b>├</b>	0	120	10	34	100	173
		0.4.700	04.000	0.000	0.740	04.705	7.500	0.454	00.000	405.740
	from Drop Off Center Operations	94,760	91,006	6,633	6,742	84,795	7,538	6,454	90,809	105,712
$\vdash$	Tons of Curbside Compost Collected**	5,069	14,414	1,271	1,132	13,234	1,520	1,162	20,729	27,300
	Tons of Curbside Compost Collected" is include	d in the "Tons o	of Yard Trimmir	ngs Collected"						
To	tal Tons Collected Curbside and from Drop Off									
	Center Operations	247,696	241,236	19,526	19,877	223,899	22,241	19,260	233,031	262,313
Es	imated Percent of Curbside Collected Materials	37.51%	20.770/	32.79%	22 529/	36.99%	32.59%	20.400/	27.00%	39.30%
Н	Diverted from Landfills by ARR	37.51%	36.77%	32.79%	32.52%	30.99%	32.59%	32.10%	37.80%	39.30%
	Pounds of Trash collected per customer per									
	pickup	26.09	24.84	24.43	24.65	25.10	26.31	23.55	24.99	25.52
	P P									
	Number of Trash and Recycling Customers	194,357	199,448	201,356	201,764	199,293	203,881	204,089	202,150	202,317
	Pounds of Recycled materials collected per	40.04	40.00		40.40	40.00	40.00	40.44	40.00	10.00
	customer per pickup (every other week)	19.61	18.62	17.75	18.10	18.82	18.00	16.41	18.39	19.82
	Pounds of Yard Trimmings collected per									
	customer per week	6.83	6.25	4.31	3.73	6.46	5.48	3.84	7.40	7.99
$\vdash$	oustomer per week	0.00	0.20	7.01	5.75	0.40	0.40	0.07	7.40	7.55
	Number of Yard Trimmings/Organics Customers	193,110	198,325	200,125	200,515	198,179	202,773	202,866	201,033	199,199
F	soldens of Dood Animals Called at the cooperation			I						
10	al tons of Dead Animals Collected from COA rights-	44	36	3	2	34	2	3	28	42
	of-way and the animal shelter									

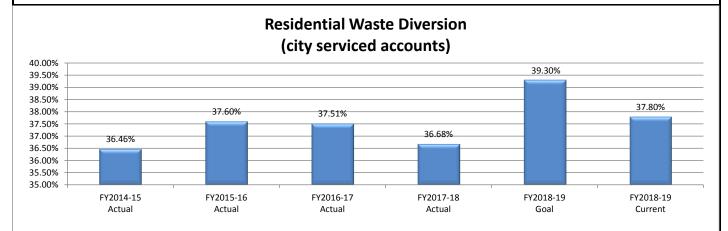
### Austin Resource Recovery Curbside Collection and Drop Off Center Operations





Reporting Status and Diversion Results for All Categories of Waste Generation								
Category of Waste Generation	FY2014-15	FY2015-16	FY2016-17	FY2017-18	FY2018-19	FY2018-19		
Category of waste deficiation	Actual	Actual	Actual	Actual	Goal	Current		
Residential Waste Diversion	36.46% 37.6	27.600/	37.51%	36.68%	39.30%	37.80%		
(city serviced accounts)		37.00%	37.51%					
Community Diversion Rate	*	42.02%	*	*	*	*		

\*As prescribed in the Austin Resource Recovery Master Plan, the Department will conduct a detailed waste assessment study every five years to determine progress toward our Zero Waste goal. The first such study was published in 2015 and is titled Austin's 2015 Community Diversion Study. The study focused on estimating diversion from both ARR-serviced properties and commercial properties. Commercial properties include retail businesses, food service establishments, professional offices, industrial properties, institutional facilities, government facilities, and multifamily properties five units and larger. According to Austin's 2015 Community Diversion Study, Residential Waste Diversion Rate (city serviced accounts) represents approximately 85% of the total citywide wastage.



Category of Waste Generation	CY 2016	CY 2017	CY 2018	
Commercial Tons Landfilled**	1,152,661	1,708,484	1,079,312	
Commercial Tons Recycled**	360,244	722,573	402,292	
Commercial Organics Tons**	206,165	97,173	80,906	

<sup>\*\*</sup> Numbers reported here are compiled from self-reported data submitted by licensed private waste haulers via semi-annual tonnage reports required under Section 15-6-3 of the City Code on a calendar year basis and as such, ARR does not attest to the accuracy of these amounts. These numbers reflect data from 100-200 licensed haulers (number of haulers varies over time), and include haulers servicing dumpsters, roll-offs, construction and demolition debris, landscaping debris, and metal scrap. These numbers do not reflect all data sources included in Austin's 2015 Community Diversion Study.

## Zero Waste Advisory Commission - October 9th, 2019 Single Stream Recycling Statistical Report

FY19: October 2018 - August 2019

Texas Disposal Systems (TDS) and Balcones Resources, Inc. (BRI)

Month and Year Contractor		Tons Delivered	Contractor Payments			Net Value to the City	Landfill Cost Avoidance		
			Revenue	Processing Cost	Net Amount Due/(Owed)	\$ per ton value	Cost Per Ton	Total	
October	TDS	2,292.54	\$93,700	\$207,475	(\$113,775)	(\$49.63)	\$22.52	\$51,628	
2018	BRI	2,292.54	\$60,090	\$207,475	(\$151,430)	(\$52.09)	\$22.52	\$65,468	
2010	Total	,		\$418,994		(\$52.09)	\$22.52	. ,	
	Total	5,199.65	\$153,790	\$418,994	(\$265,205)	-	$\vdash$	\$117,096	
November	TDS	1,890.70	\$71,812	\$171,108	(\$99,296)	(\$52.52)	\$22.52	\$42,579	
2018	BRI	3,256.23	\$65,141	\$231,092	(\$165,951)	(\$50.96)	\$22.52	\$73,330	
20.0	Total	5.146.93	\$136.953	\$402.201	(\$265,247)	(++++++++++++++++++++++++++++++++++++++	7====	\$115.909	
	7 010.7	0,1.10.00	<b>\$100,000</b>	ψ.:02,20.	(\$200,2.1.)			ψσ,σσσ	
December	TDS	2,164.25	\$81,734	\$195,865	(\$114,130)	(\$52.73)	\$22.52	\$48,739	
2018	BRI	3,043.88	\$60,832	\$219,414	(\$158,582)	(\$52.10)	\$22.52	\$68,548	
	Total	5,208.13	\$142,566	\$415,278	(\$272,712)			\$117,287	
		•	. ,	,	, , ,				
January	TDS	2,256.70	\$83,512	\$204,231	(\$120,719)	(\$53.49)	\$22.52	\$50,821	
2019	BRI	3,478.81	\$67,008	\$243,334	(\$176,326)	(\$50.69)	\$22.52	\$78,343	
	Total	5,735.51	\$150,520	\$447,566	(\$297,046)			\$129,164	
February	TDS	1,767.72	\$60,030	\$159,979	(\$99,949)	(\$56.54)	\$22.52	\$39,809	
2019	BRI	2,585.31	\$45,828	\$192,534	(\$146,705)	(\$56.75)	\$22.52	\$58,221	
	Total	4,353.03	\$105,858	\$352,512	(\$246,654)			\$98,030	
	TDO	4 740 00	<b>\$54.404</b>	A 4 5 4 7 5 5	(0.100.50.1)	(450.00)	400.50	400 500	
March	TDS BRI	1,710.00	\$54,164	\$154,755	(\$100,591)	(\$58.83)	\$22.52 \$22.52	\$38,509	
2019	BRI Total	2,782.95 4,492.95	\$45,917 \$100,081	\$204,194 \$358,949	(\$158,277)	(\$56.87)	\$22.52	\$62,672	
	TOtal	4,492.95	\$100,061	<b></b> \$336,949	(\$258,868)		-	\$101,181	
April	TDS	2,241.97	\$62,901	\$202,898	(\$139,997)	(\$62.44)	\$22.52	\$50,489	
2019	BRI	2.745.03	\$39,757	\$201,957	(\$162.200)	(\$59.09)	\$22.52	\$61,818	
2010	Total	4,987.00	\$102,658	\$404,855	(\$302,197)	(ψοσ.σσ)	+=====	\$112,307	
	70107	1,007.00	ψ102,000	ψ101,000	(\$662,161)			Ψ112,001	
May	TDS	1.829.78	\$52.746	\$165,595	(\$112,849)	(\$61.67)	\$22.52	\$41,207	
2019	BRI	3,513.29	\$45,260	\$245,231	(\$199,971)	(\$56.92)	\$22.52	\$79,119	
	Total	5,343.07	\$98,006	\$410,826	(\$312,820)			\$120,326	
					` `				
June	TDS	1,924.09	\$54,107	\$174,130	(\$120,023)	(\$62.38)	\$22.93	\$44,119	
2019	BRI	2,742.24	\$35,654	\$201,792	(\$166,138)	(\$60.58)	\$22.93	\$62,880	
	Total	4,666.33	\$89,761	\$375,922	(\$286,162)			\$106,999	
July	TDS	2,252.82	\$61,362	\$203,880	(\$142,519)	(\$63.26)	\$22.93	\$51,657	
2019	BRI	2,806.60	\$41,022	\$205,590	(\$164,568)	(\$58.64)	\$22.93	\$64,355	
	Total	5,059.42	\$102,383	\$409,470	(\$307,086)			\$116,013	
	75.5	1 717 00	A 15 15 1	A 4 = = = = = =	(0.4.1. =0.5)	(0.5-1.5)	00000	<b>A</b>	
August	TDS	1,715.03	\$43,424	\$155,210	(\$111,786)	(\$65.18)	\$22.93	\$39,326	
2019	BRI	2,935.17	\$40,148	\$213,175	(\$173,027)	(\$58.95)	\$22.93	\$67,303	
	Total	4,650.20	\$83,572	\$368,385	(\$284,813)			\$106,629	
	FY19 Totals	54,842.22	\$1,266,149	\$4,364,959	(\$3,098,809)			\$1,240,941	