



Austin Convention Center Expansion Study

September 15, 2020

Firm Overview and Key Personnel

• Firm Overview:

- HVS Convention, Sports & Entertainment was founded in 2001. Since 2001, we have completed over 500 assignments.
- Staff of HVS CSE have first-hand knowledge and expertise dealing with public sector and public policy issues. We have expertise in financial analysis, economic and fiscal impact analysis, and operational strategies.

Key Personnel

- Tom Hazinski, Managing Director
- 30 years of experience in public policy alongside publicsector experience in municipal finance.
- MA in Public Policy Studies from the Harris School of Public Policy, University of Chicago. Adjunct Professor at Harris School.



Tom Hazinski, MPP Managing Director

Scope of Services and Methodology

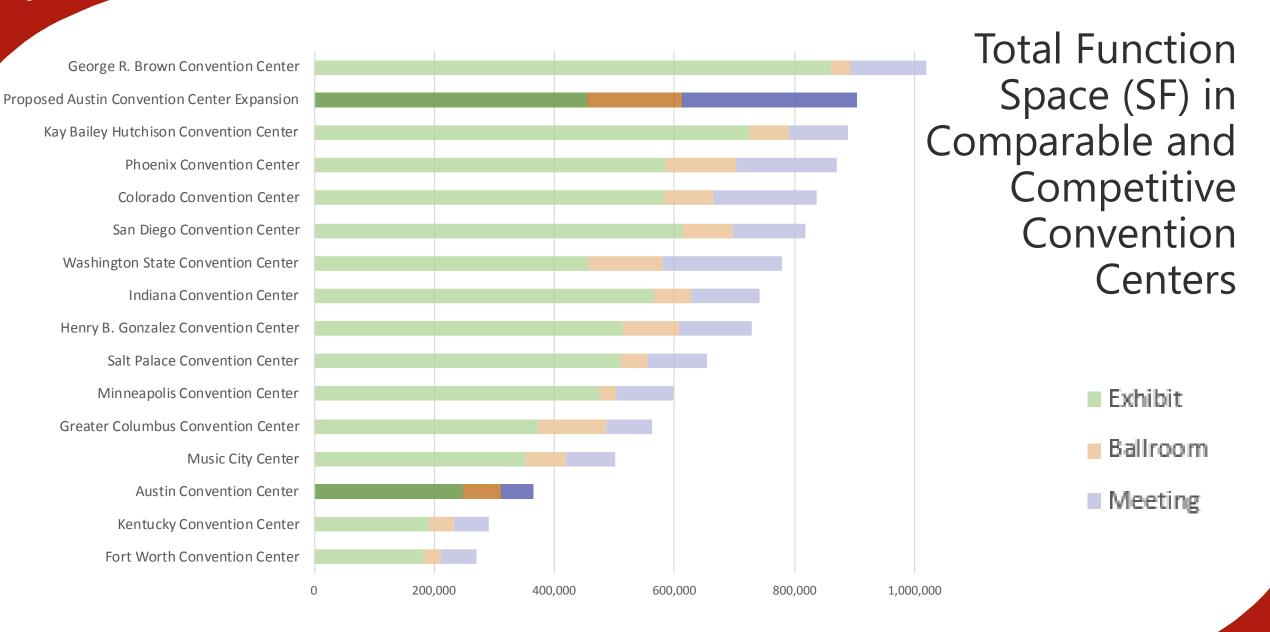
- 1. Inspected the ACC,
- 2. Interviewed facility management and other key stake holders,
- 3. Conducted a market analysis,
- 4. Surveyed current and potential users of the ACC,
- 5. Analyzed historical ACC Group Sales and Operations,
- 6. Analyzed competitive and comparable convention centers,
- 7. Projected event demand, attendance,
- 8. Forecast the financial operations, and
- 9. Estimated economic and fiscal impacts.

Survey Findings

• 83% of respondents indicated that they were "very likely" or "somewhat likely" to use an expanded ACC, and only 4% of respondents indicated that they were "very unlikely" or "somewhat unlikely" to use an expanded ACC.

4

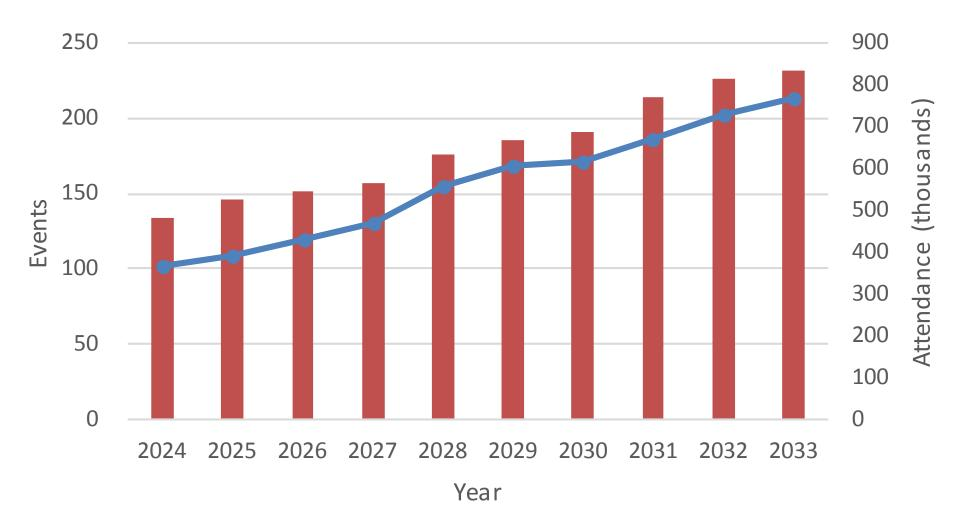
- Austin appeals to event planners as convention destination because its popularity draws an elevated level of attendance compared to the attendance at the same events in other cities.
- More than one-fifth of event planners believe that expanding the convention center is the most important improvement to make in Austin.
- The ACC generates room night demand during weekdays when hotels need convention business to support their room occupancy and rates.



HVS

Projected Demand

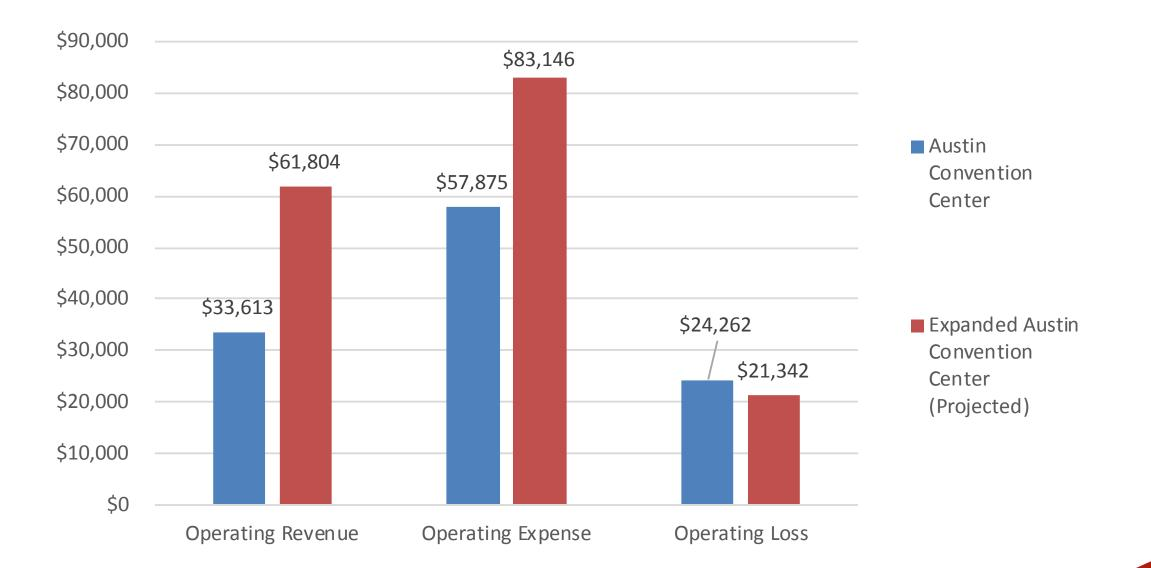




<u>HVS</u>

Financial Projections (\$ 000's)

HVS



Annual Downtown Hotel Revenue Impact

HVS

	Event Days	Non-Event Days	Difference	Significant
Number of Days	862	964		
Occupancy	84.1%	72.1%	12.1%	\checkmark
ADR	\$254	\$217	\$37	\checkmark

Annual Impact	Value (\$000's)		
Occupancy	\$26 <i>,</i> 437		
ADR	31,728		
Total	\$58 <i>,</i> 165		

Economic Impact

 \widehat{HVS}

Summary of Impacts*	Current ACC	Increase from Expansion	Total
Economic Impact (millions) Fiscal Impact (millions)	\$494.9 \$11.75	\$306.8 \$14.94	\$801.7 \$26.69
Jobs *In a stabilized year.	2,868	1,772	4,640

COVID-19 Impact on Projections

- The near-term outlook for the market is highly uncertain, as the full impact of the COVID-19 pandemic virus has yet to be realized.
- Our projections assume that the COVID-19 pandemic has subsided by the time of the implementation of the project.
- The recovery from an economic downturn spurred by the COVID-19 pandemic may mirror earlier recovery patterns; however, the rate of recovery for the economy remains unknown.
- Given the lack of certainty surrounding several key economic variables, HVS projections produced in this report should be considered to reflect assumptions and conditions at the time of the writing.