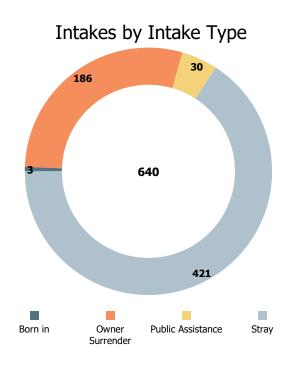
Austin Animal Center Monthly Report **November 2020**



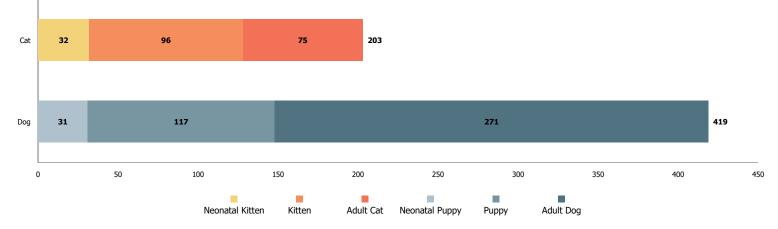
Austin Animal Center November 2020 Intakes

	¥	¥	V	35	35	25	
	Neonatal Kitten	Kitten	Adult Cat	Neonatal Puppy	Puppy	Adult Dog	Total
Born in	3	0	0	0	0	0	3
Owner Surrender	3	28	34	12	32	77	186
Public Assistance	0	0	3	1	3	23	30
Stray	26	68	36	18	76	164	388
Total	32	96	73	31	111	264	607







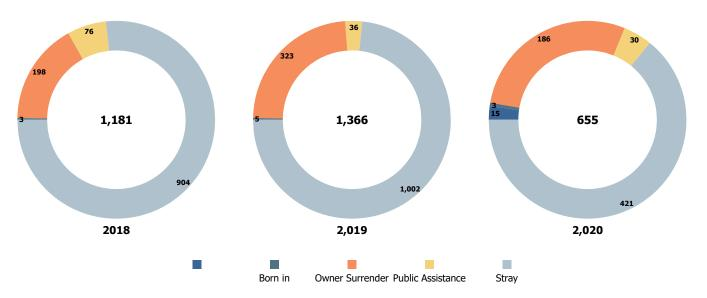


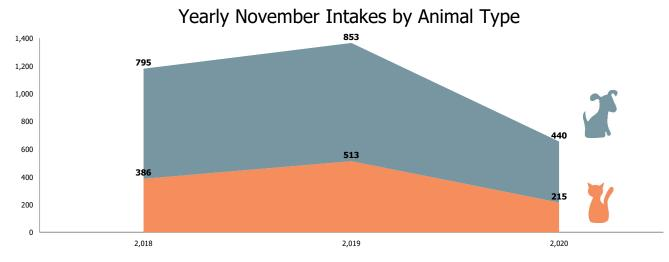


Austin Animal Center November 2018 to 2020 Intakes

¥ ¥	2018			2019			2020		
	Cat	Dog	Total	Cat	Dog	Total	Cat	Dog	Total
	0	0	0	0	0	0	2	13	15
Born in	0	3	3	0	5	5	3	0	3
Owner Surrender	60	138	198	114	209	323	65	121	186
Public Assistance	9	67	76	6	30	36	3	27	30
Stray	317	587	904	393	609	1,002	142	279	421
Total	386	795	1,181	513	853	1,366	215	440	655

Yearly November Intakes by Intake Type

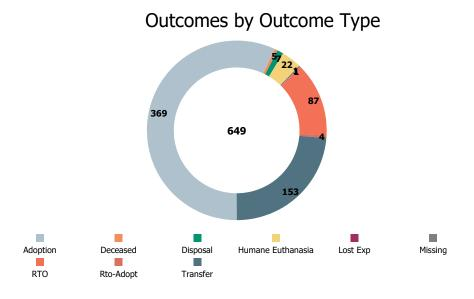






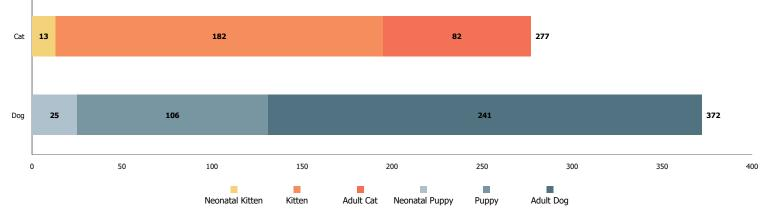
Austin Animal Center November 2020 Outcomes

	8	V	V	25	3		
	Neonatal Kitten	Kitten	Adult Cat	Neonatal Puppy	Puppy	Adult Dog	Total
Adoption	0	165	35	0	62	107	369
Deceased	0	3	0	1	0	1	5
Disposal	0	0	2	1	3	1	7
Humane Euthanasia	3	2	7	1	1	8	22
Lost Exp	0	0	1	0	0	0	1
Missing	0	0	0	1	0	0	1
RTO	0	1	6	0	9	71	87
Rto-Adopt	0	0	1	0	0	3	4
Transfer	10	11	30	21	31	50	153
Total	13	182	82	25	106	241	649





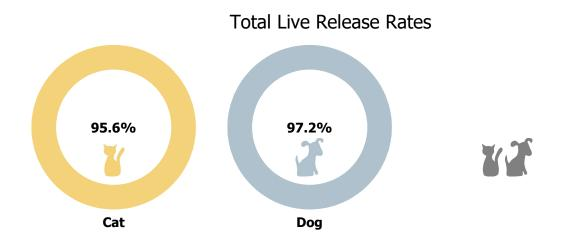
Outcomes by Age Breakdown



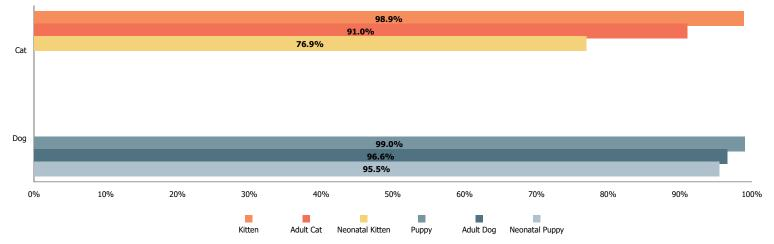




Austin Animal Center November 2020 Live Release Rates



Live Release Rates by Age Breakdown



Yearly November Live Release Rates Compared

