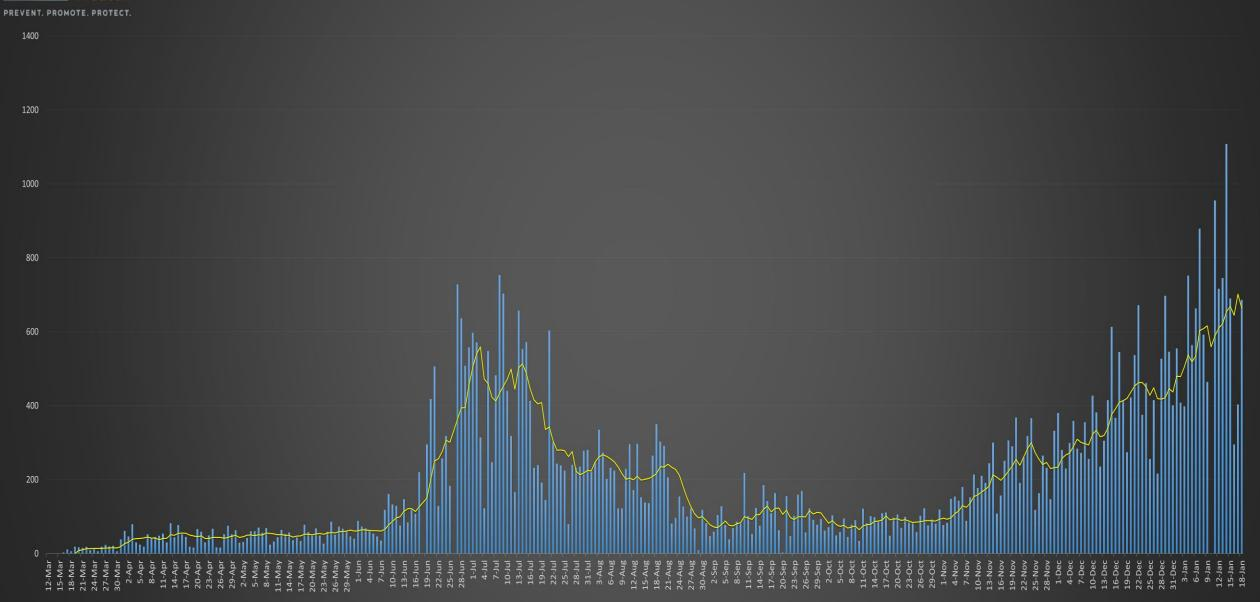
COVID-19 Update

January 19, 2021

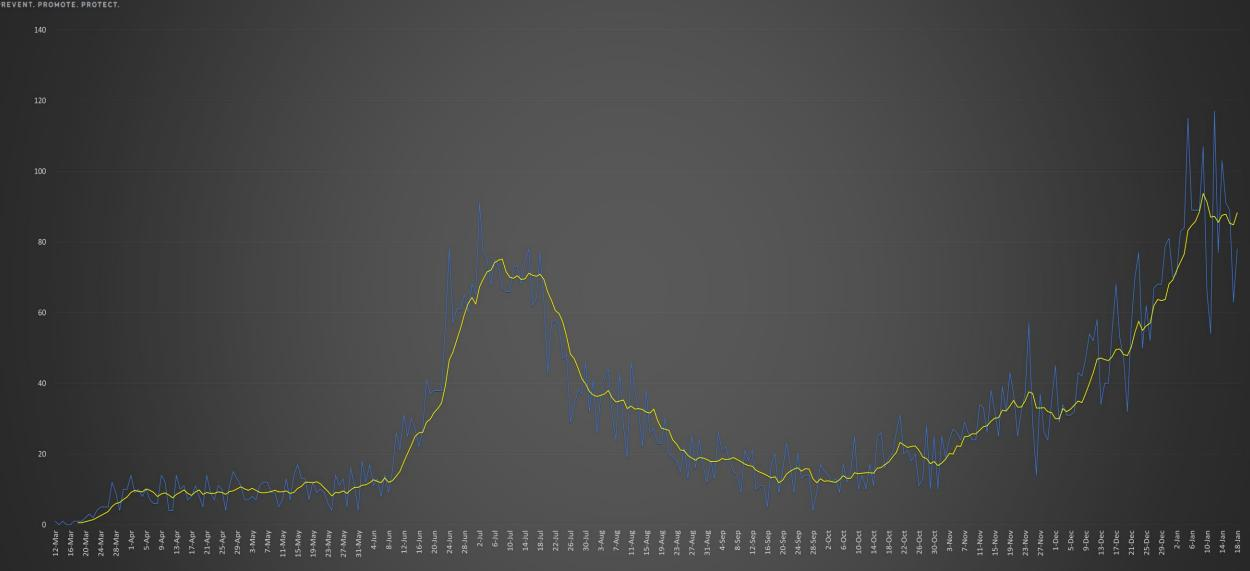
Austin Public Health

Mark Escott, MD, MPH, Interim Health Authority

COVID-19 Travis County New Confirmed Cases

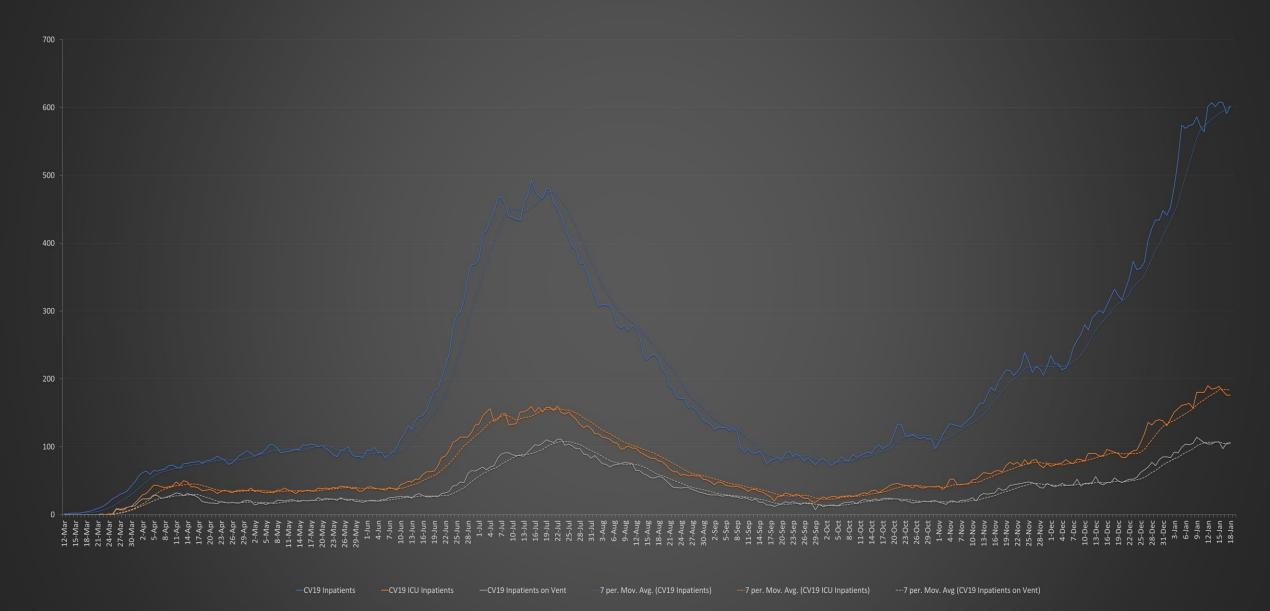


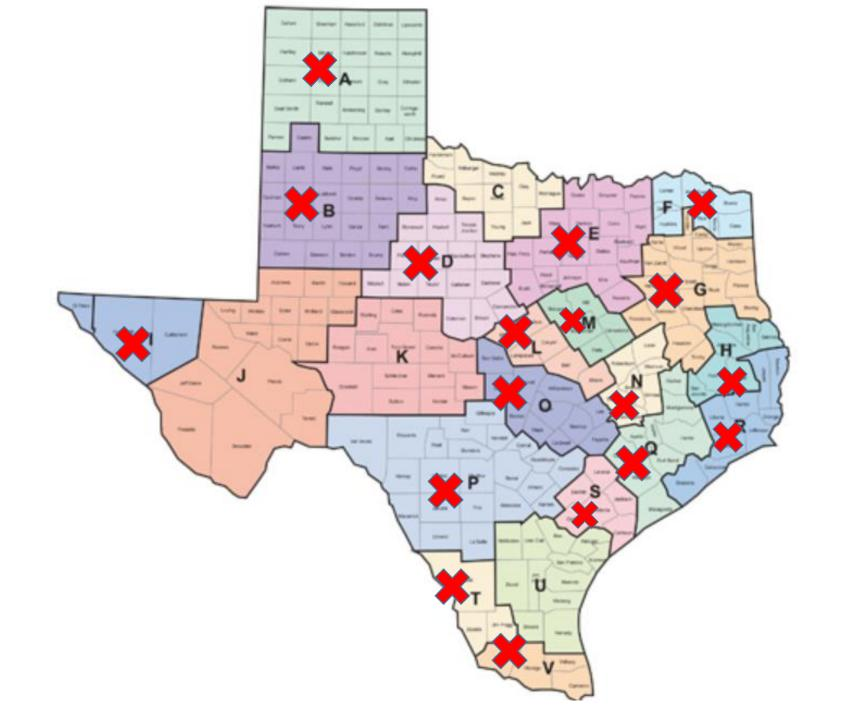
COVID-19 Austin MSA New Admissions



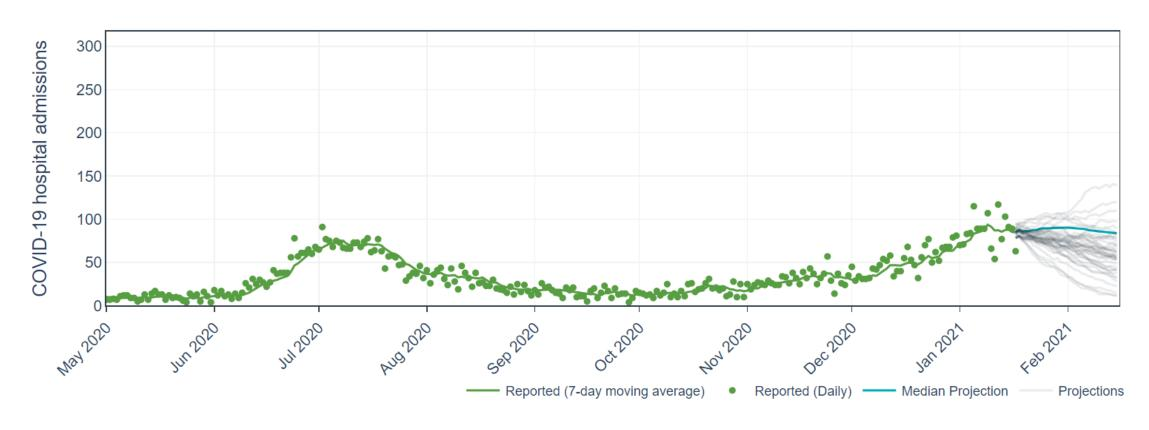


COVID-19 AUSTIN MSA CURRENT HOSPITALIZATIONS, ICU ADMISSIONS, AND VENTILATOR USE





Daily COVID-19 Hospital Admissions in the Austin-Round Rock MSA (7 day moving average)



Daily COVID-19 Hospitalizations in the Austin-Round Rock MSA

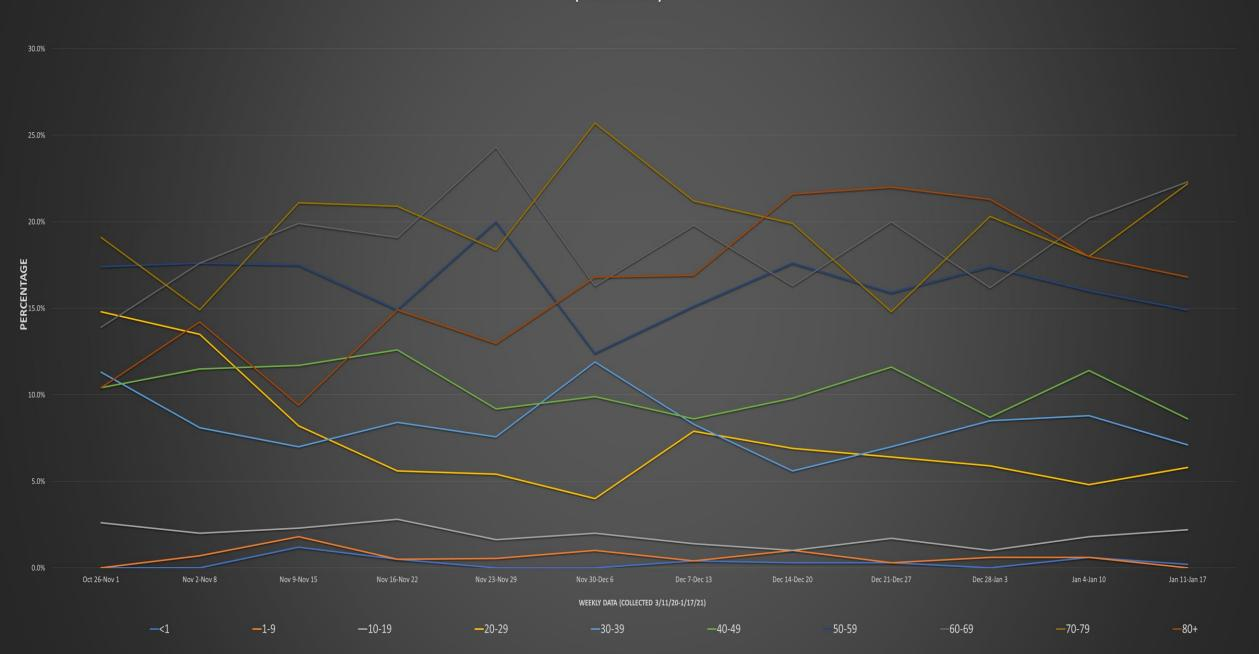


Daily COVID-19 ICU patients in the Austin-Round Rock MSA



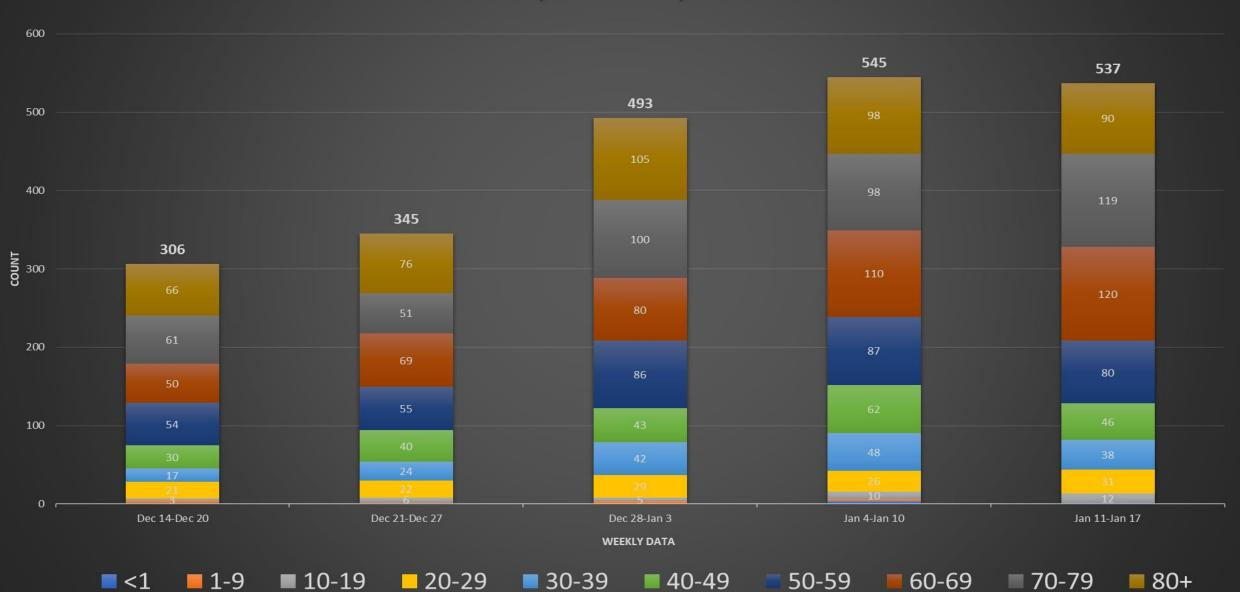


City of Austin - Travis County COVID-19 Hospitalization by Age Group (Austin MSA)



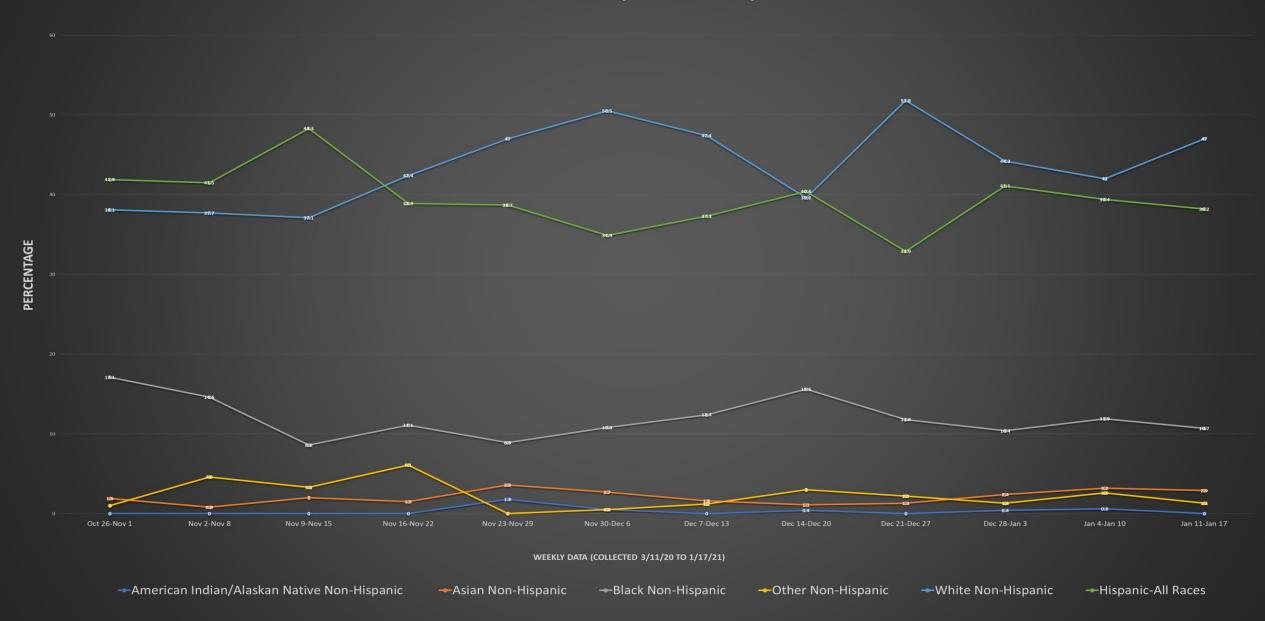


City of Austin - Travis County COVID-19 Count of Weekly Hospitalizations by Age Group (Austin MSA)



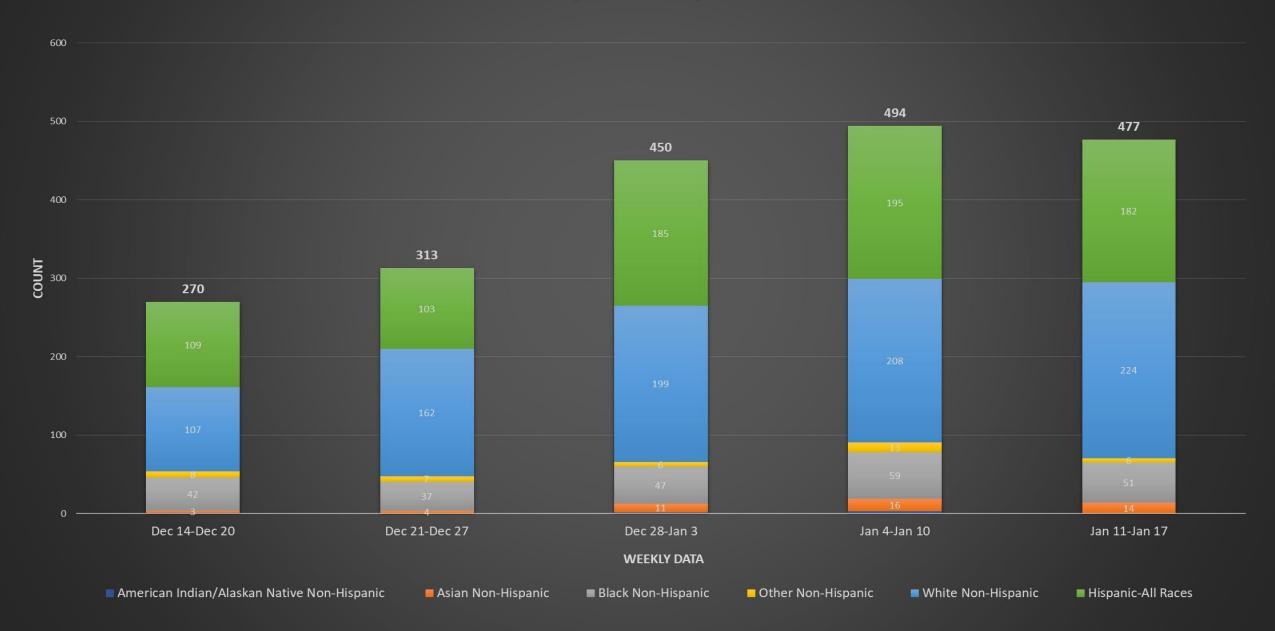


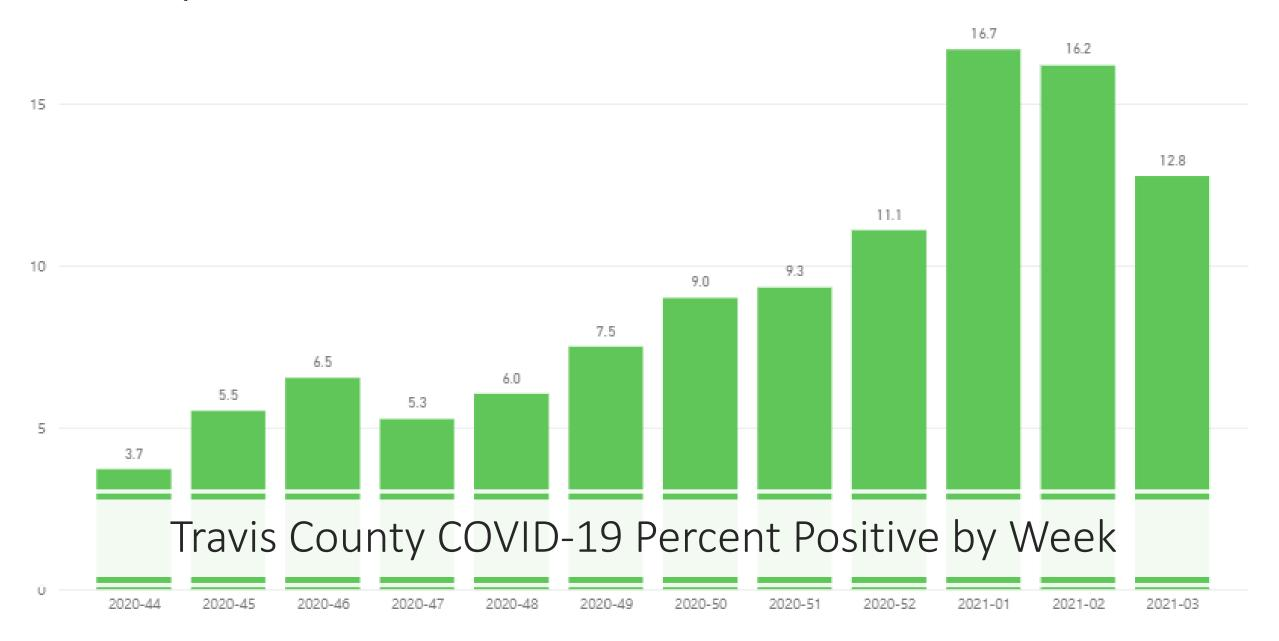
City of Austin - Travis County COVID-19 Hospitalization by Race & Ethnicity (Austin MSA)



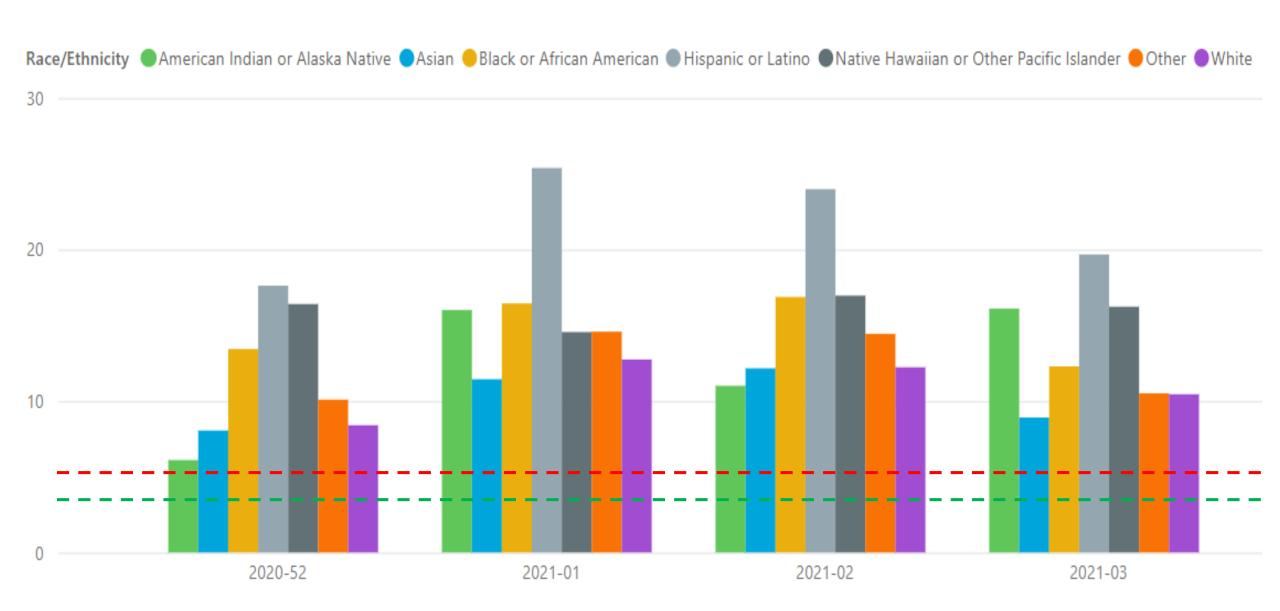


City of Austin - Travis County COVID-19 Count of Weekly Hospitalizations by Race/Ethnicity (Austin MSA)



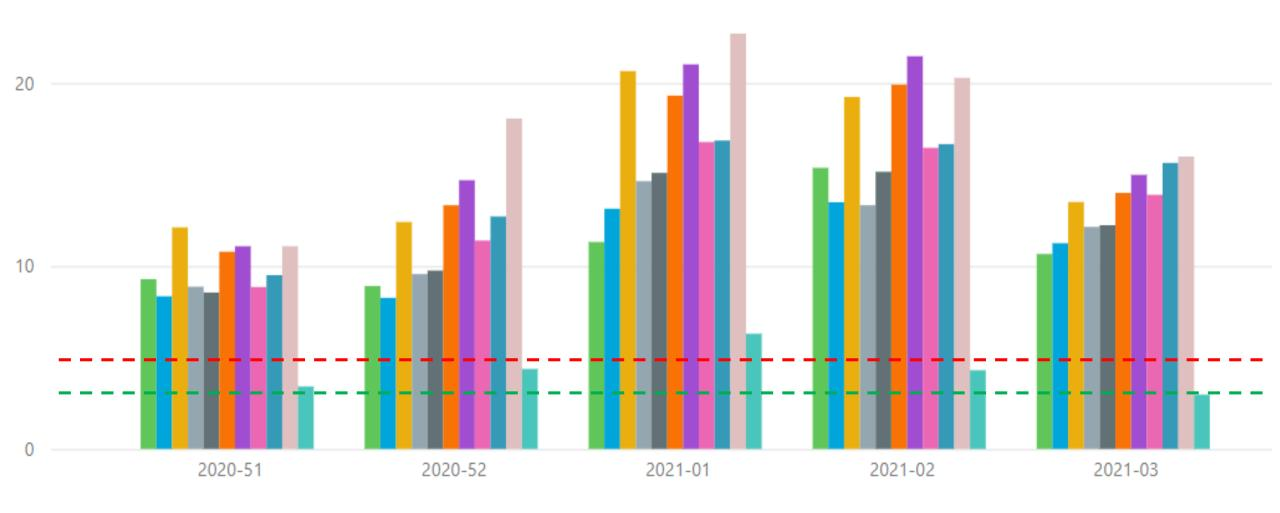














Positivity in Schoolaged Children 1/10-1/16

High School: 17.9%

Middle School: 15.6%

Elementary School: 11.7%

Preschool: 12.0%



Austin - Travis County COVID-19 Long Term Care Facility Weekly Dashboard

For more information on COVID-19 visit: http://austintexas.gov/covid19

Reported by Austin Public Health: Data Refreshed: 1/14/2021 All numbers are provisional and subject to



Arbor Terrace Lakeway (AL)

Cases within last 14

days: 5

Cases within last

28 days: **13**

Arden Courts (AL)

Cases within last 14

days: 2

Cases within last

28 days: **2**

Auberge at Bee Caves (AL)

Cases within last 14

days: 1

Cases within last

28 days: **5**

Auberge at Onion Creek

Cases within last 14

days: 1

Cases within last

28 days: **1**

Austin Healthcare and Rehab (NH)

Cases within last 14

New Cases Within Last 14 Cases

Davs

New Cases Within Last 28 Days

2,775 225 481

Deaths

Travis County Percent Positivity

12.5%

Data from December 24, 2020-

lanuary 6 2021





Notes

Demographics

Resident Age Group **Resident Sex**

Staff Ethnicity Staff Race

Staff Age Group

Staff Sex

COVID-19: Risk-Based Guidelines

Recommended thresholds		Practice Good Hygiene	Maintain Social	Wear Facial	Higher Risk Individuals Aged 65+, diabetes, high blood pressure, heart, lung and kidney disease, immunocompromised, obesity						December de d
7-day average hospital admits		Stay Home If Sick Avoid Sick People Distancing	Coverings	Avoid Gatherings	Avoid Non- Essential Travel	Avoid Dining/ Shopping	Avoid Gatherings	Avoid Non- Essential Travel	Avoid Dining/ Shopping	Recommended Business Capacity	
0	Stage 1	•			Greater than 25		Except with precautions	Gathering size TBD			100%
< 10	Stage 2	•	•	•	Greater than 10		Except as essential	Greater than 25			75%
10 - 29	Stage 3	•	•	•	Social and greater than 10	•	Except as essential	Social and greater than 10			50% - 75%
30 - (50 - 90)*	Stage 4	•	•	•	Social and greater than 2	•	Except as essential	Social and Greater than 10	•		25% - 50%
> 50 - 90 *	Stage 5	•	•	•	Outside of household	•	Except as essential	Outside of household	•	Except as essential	Contactless options only (i.e. curbside, delivery)

Stage 5 Recommendations

No gatherings with anyone outside of your household

Dining and shopping should be limited to essential trips

Avoid non-essential travel

 Businesses are recommended to operate through contactless options (i.e. curbside, delivery)



COVID-19

Joint Meeting for Austin City Council and Travis County Commissioner's Court

January 19, 2021

Stephanie Hayden-Howard, LMSW
Austin Public Health Director





Mass Vaccine

Challenge

- 70% of the Travis County population must be provided with two doses of the vaccine
- The initial distribution of vaccines has been slower than anticipated
- Confusion existed among the population regarding distribution of the vaccine (State, City, County)

Best Practice

- Vaccine distribution must be prioritized
 - Communities of Color
 - Older adults
- Large scale distribution site
 - Multiple small-scale vaccine provider locations in areas with limited access to a healthcare provider
- Appointments are strongly recommended

Austin Salesforce Portal

Salesforce current platform

- Employed staff for coding/data entry
 - New developer for the vaccine management system
- Ability to handle the potential use of all Texas residents
- Total accounts created: 166,041
 - 60,672 qualify for the vaccine
 - 54,000 are 60 years of age or older
- Demographic data
- Password errors/malfunction
 - Website user name and reset password
 - Solution: John.doe@hotmail.aph
- Appointments versus vaccines available
- Updates to the website
 - Testing
 - Results
 - Vaccine

City of Austin Vaccine Activities and Outreach

APH received 12,000 doses on January 11th and 18th respectively

- Distribution focus was on 1a direct health care staff, COVID-19 response staff, Travis
 County Jail clinical staff, LTCF staff not enrolled with a vaccine provider, hospice and
 home healthcare staff, and school nurses
 - By January 16th APH provided 12,600 vaccines
- Prioritizing educational staff
 - January 18th, closed POD for school staff; 900 doses
 - Efforts will continue this week
- Remaining doses will be distributed this week to the community
- Additional partnerships established
- Grant process (mini grants)
 - 8 vendors

Questions