

Agenda:

- May 13, 2021 AW Oversight Committee Briefing
- Deployment Progress
 - Cumulative Meter Installations
 - Citywide Full Implementation
 - Disaster Recovery and Meter-to-Bill Certification
 - Improving Resilience
- Customer Outreach / Portal Engagement
- Preliminary Data Alerts & Notifications

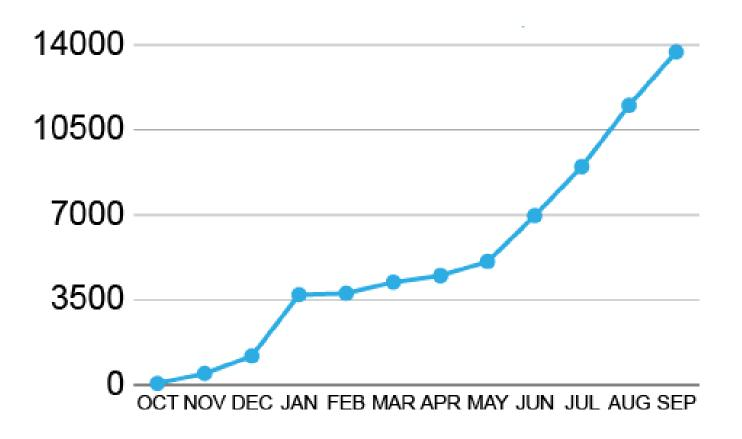






Cumulative Meter Installations

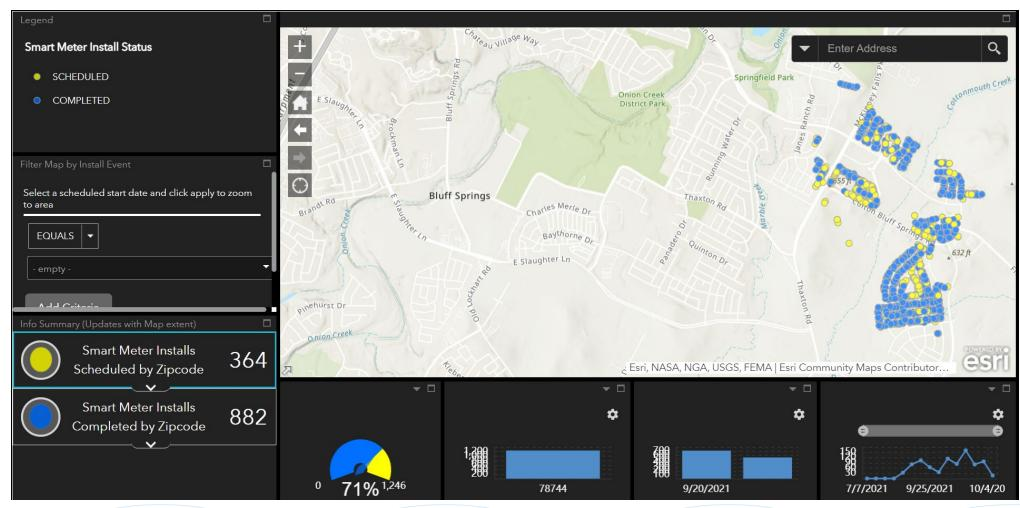
◆ 13,714 meters installed





Meter Installation Map

myatxwater.org





Citywide Full Implementation

- Citywide Deployment
 - 28% Data Collection Units installed
 - ~32,500 field surveys complete
 - Supply chain adjustments
- Workforce Development
 - AW New full-time positions
 - Aclara Install technicians





Disaster Recovery and Meter-to-Bill Certification

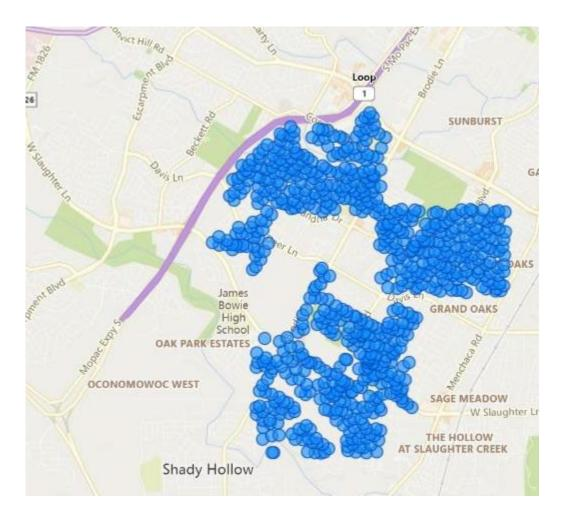
- IT Integration
 - Disaster Recovery Scope Completed
- Meter Certification Process
 - Test meters for accurate reads
 - Inspect for consistency and reliability
 - Assess data integrity
 - 10 criteria for validation





Improving Resilience

- Winter Storm Uri impacted water infrastructure first in SW Austin
- Several thousand My ATX Water meters installed throughout SW Austin
- Enables near real-time monitoring of water loss during future extreme events
 - Improved communications
 - Enhanced resilience







PORTAL ENGAGMENT





Customer Outreach

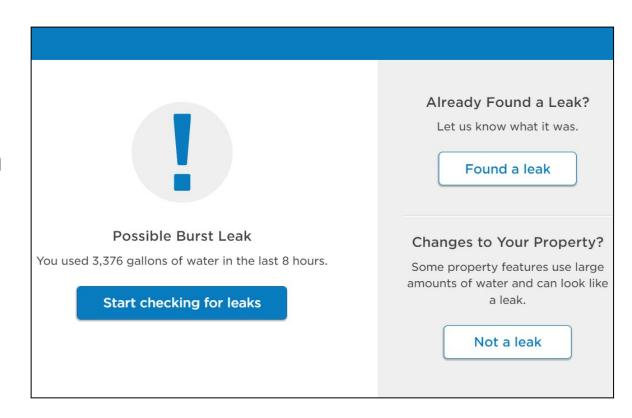
- Virtual community information meetings
- Customer mailer (2-4 weeks prior to install)
- Email (~1 week prior to install)
- Neighborhood yard signs
- NextDoor posts
- HOA/Neighborhood Association notification






Portal Engagement

- ◆ Portal registrations 5,668 customers
 - Invitation one week after meter install
 - 75% of registrations from email invites
- Portal notifications more than 1 million
 - Invitations to register
 - Preinstall notifications
 - Continuous Use (Leak) Detection
 - High Use notifications
 - Billing / Conservation messaging
 - Emergency messaging

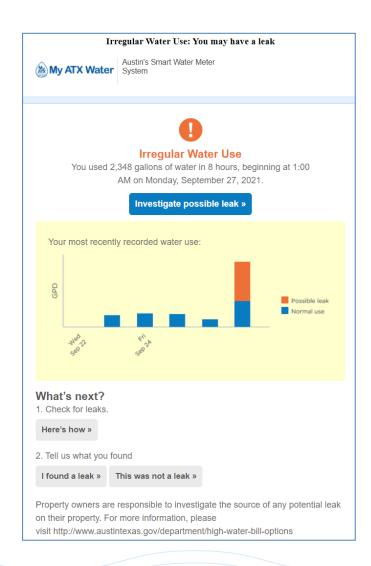


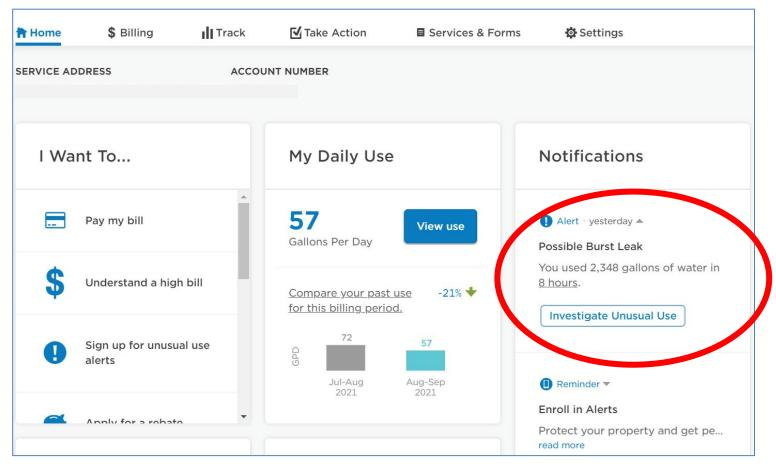


PRELIMINARY DATA: Alerts & Notifications



Portal Notifications



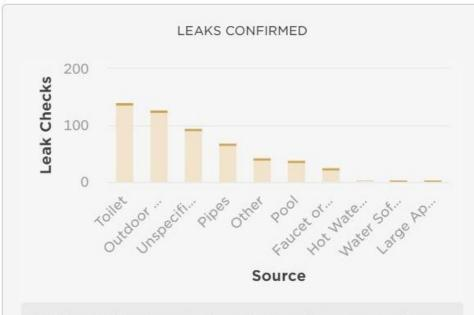




Leak Alerts - Preliminary Data

Leak Explanations

- 8,482 Continuous Usage Alerts
 - 7,894 emails
 - 278 texts
 - 41 robocalls
 - 519 letters
- AW Customer Service Division
 assists with trouble-shooting
 private-side leaks and bill adjustments



Of the leaks found using the Leak Investigation and Diagnosis tool in Austin's Smart Water Meter System, the most common explanation was Toilet, which accounts for 26% of leaks confirmed since Sep 22, 2020.



Customer Satisfaction

"Love my spouse, but they didn't tell me they forgot to shut off our hose out back. ©

Also, this alert was extremely useful.

Thank you!"



