



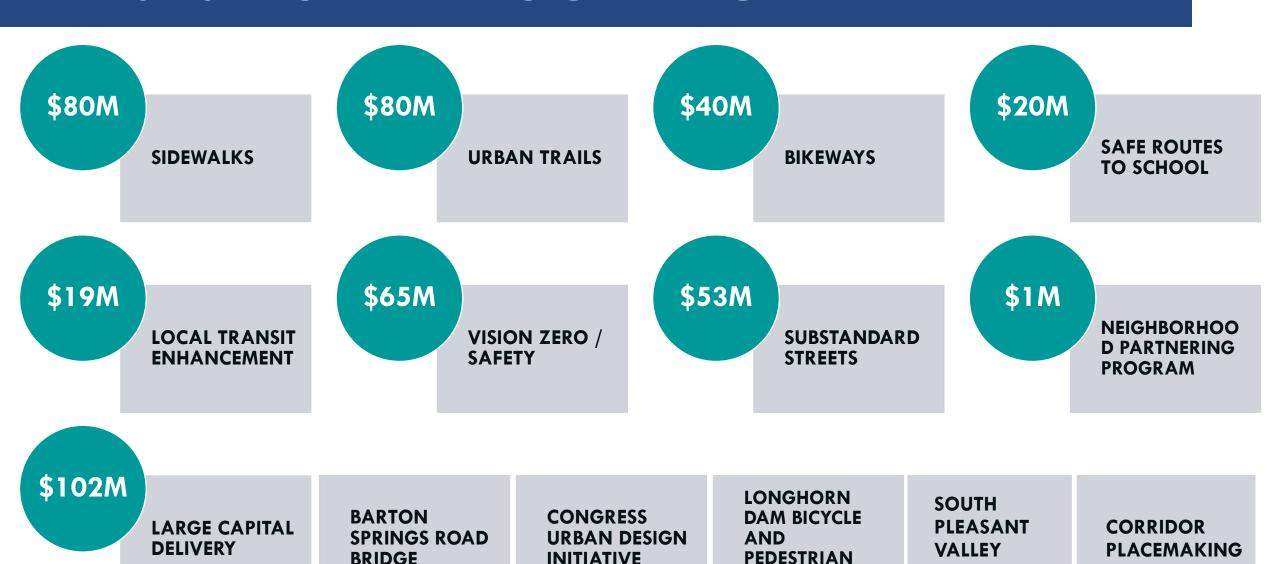
2020 ACTIVE TRANSPORTATION AND SAFETY BOND - UPDATE

Mobility Committee November 10, 2021



2020 BOND PROGRAMS

BRIDGE



INITIATIVE

ROAD

BRIDGE



2020 BOND IMPLEMENTATION FOCUS:







ACCELERATING 2016 AND 2018 BOND DELIVERY

BUILDING CAPACITY FOR 2020

PROJECT PRIORITIZATION



ACCELERATING PROJECT DELIVERY: SIDEWALKS

- More than 41 miles of sidewalk built in addition to serving other Local Mobility Program delivery, including:
 - Serving as the primary concrete construction resource for Safe Routes to School
 - Supporting delivery of protected intersections, bikeways and transit stops



ACCELERATING PROJECT DELIVERY: SAFE ROUTES TO SCHOOL

- Significantly scaled project delivery to serve schools citywide
 - 80+ pedestrian crossings built
 - 41+ projects are in construction
 - 100 projects in design



ACCELERATING PROJECT DELIVERY: NEIGHBORHOOD PARTNERING PROGRAM

- Continuing to partner with neighborhoods to bring great ideas to life!
 - 6 bond funded projects in progress (for completion in '21 and '22)
 - Additional projects will soon be added to remaining 2018 bond fund



ACCELERATING PROJECT DELIVERY: TRANSIT ENHANCEMENT

- Integration of pedestrian access, high comfort bikeways and improved transit operations
 - 3 stops along Stassney Lane (Westgate Blvd. – Congress Ave.) in construction
 - Leveraging funding with the 2016 Bond local mobility programs to complete transit improvements
 - Infrastructure plan kicking off this fall to prioritize future projects

7



ACCELERATING PROJECT DELIVERY: BIKEWAYS

- Built more than half of the All Ages and Abilities Bikeway Network
 - Network connects 6 in 10 people with a high-comfort bikeway
 - Provides access to more than half of all Capital Metro bus stops
 - Includes 49 miles of protected bikeways, protected intersections and 133 miles of urban trails



ACCELERATING PROJECT DELIVERY: VISION ZERO

- Advancing intersection and quick build safety projects citywide
 - 6 projects completed
 - 1 project in construction
 - 6 projects in design
 - 20 early-out/interim treatments completed



BUILDING CAPACITY FOR BOND DELIVERY



Mid-Year Budget
Amendment Approved



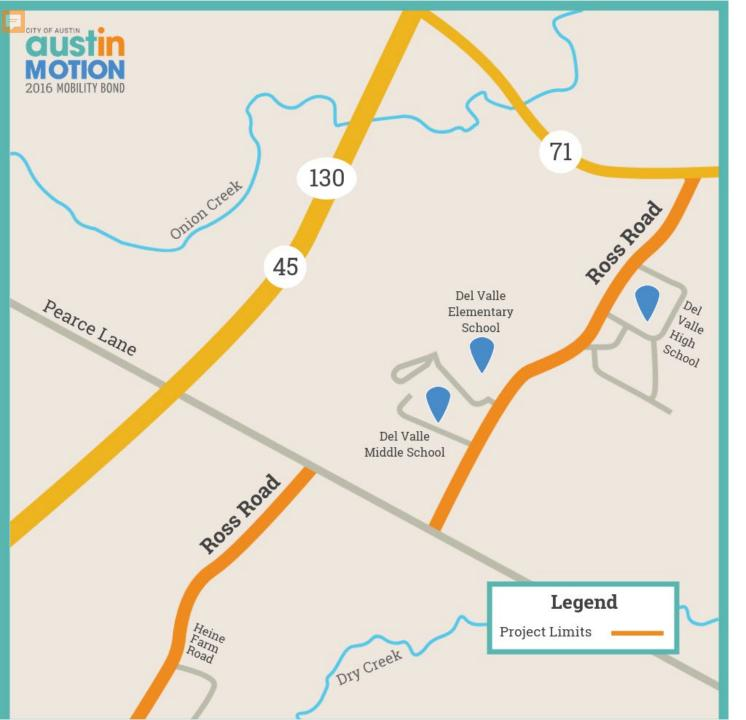
Hiring and Training Underway



Bond Baseline Spending Plans Established



Developing Work Plans, Project Scopes



BUILDING **CAPACITY FOR BOND DELIVERY**

Substandard Streets (\$53M):

Professional design services contracting underway for Ross Road, Johnny Morris Road



Professional Engineering Reports in development for Bradshaw Road and Nuckols Crossing Road



BUILDING CAPACITY FOR 2020

Large CIP (\$102M):



Professional Services contracts underway for:

- Congress Urban Design Initiative
- S. Pleasant Valley Road
- Longhorn Dam Bike/Ped Bridge
- Barton Springs Road Bridge.



Corridor Placemaking coordination underway for S. Lamar and ~30 other locations



BUILDING CAPACITY FOR BOND DELIVERY

In Progress for 2022 to Support Local Mobility Programs:

- Staff Augmentation Contract for additional design and community engagement
- Field Engineering Rotation List \$8M
- Small project IDIQs, totaling \$35M
- Sidewalk IDIQs, totaling \$51M
- Scoped construction contracts for Vision Zero and Bikeways projects
- Purchasing Contracts for signal technology, dynamic speed display devices and other equipment



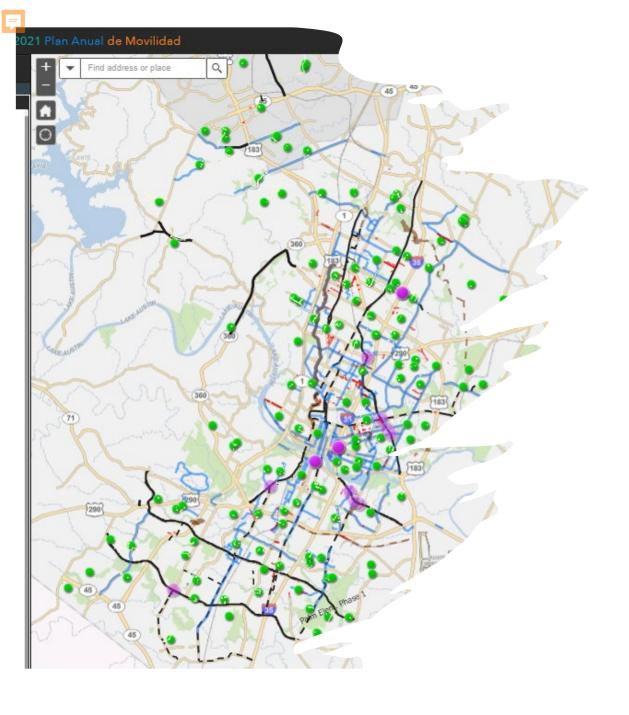
NEW & IMPROVED APPROACHES

Working with ambassadors to deepen understanding of community needs

Coordinating on green infrastructure such as rain gardens and long-term maintenance mechanisms

Revising General
Permitting process to
streamline project
delivery

Integrating planning and design with other mobility agencies such as Cap Metro and TxDOT



2022 MOBILITY ANNUAL PLAN

- An annual coordination process among capital delivery programs
- Designed to identify projects for further development in the year ahead
- Repeated annually to maintain flexibility, with transparency, accountability and responsiveness to the community.

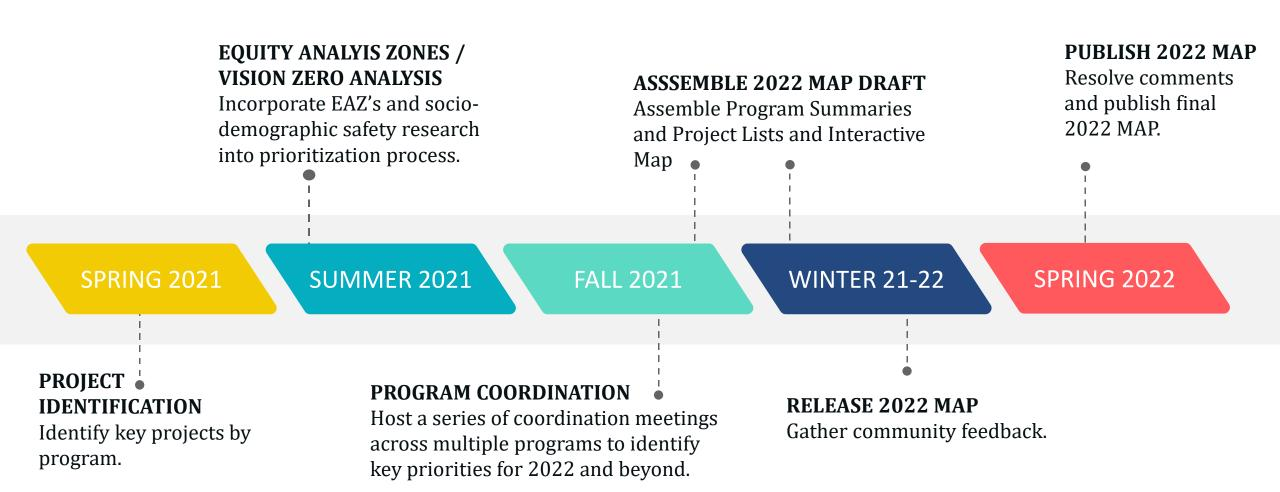
VZ Intersections - 2018 Bond Top 74 % Other than Non-Hispanic White

EQUITY ANALYSIS

- Established Equity Analysis Zones that are being used in the 2022 MAP process help to identify vulnerable areas based on race, income and other demographic characteristics.
- Vision Zero Program has conducted sociodemographic crash analysis to help prioritize investments
- ATX Walk Bike Roll will update Urban Trails, Bikeways and Sidewalk Plans centered in equity



2022 MAP PROCESS AND TIMELINE





PROJECT PRIORITIZATION

2022, 2023 MOBILITY ANNUAL PLAN

Identifying Projects for '16, '18 and '20 Bond funding, leveraged with other capital delivery programs

Using equity tools for prioritization

2022-2023 INFRASTRUCTURE PLANNING

ATX Walk Bike Roll with structural equity framework and network potential analysis

Transit Enhancement Infrastructure Plan

2024 MAP & BEYOND

Future project identification and prioritization will use updated modal plans leveraged with other capital delivery, e.g. Project Connect and private development



THANK YOU

