

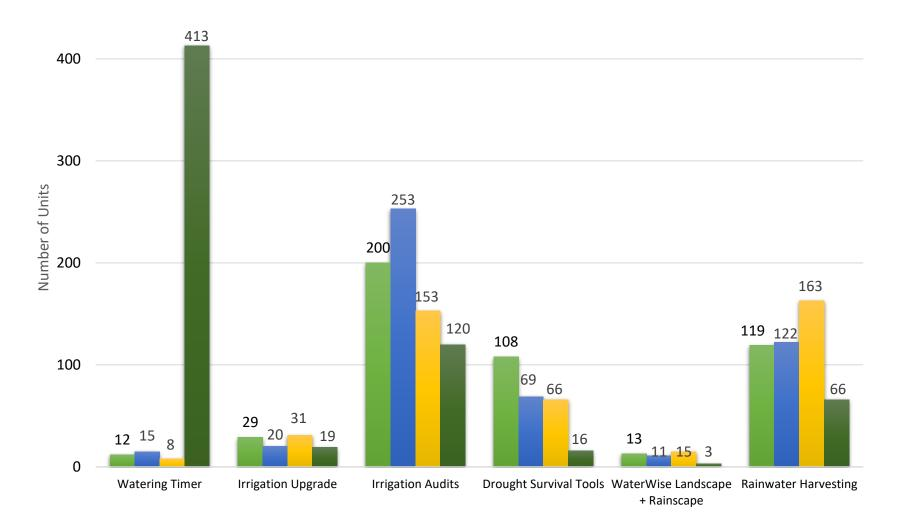
RMC Monthly Report April 2022 FY22

Water Conservation Division City of Austin | Austin Water



Residential Program Participation, FY22 YTD

■ FY19 ■ FY20 ■ FY21 ■ FY22

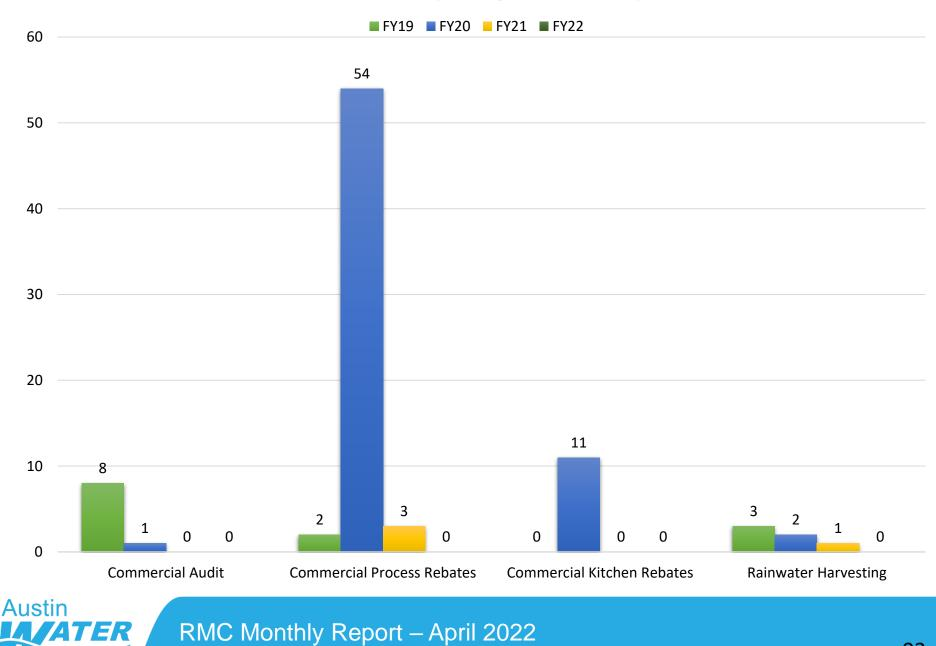




Austin

ER

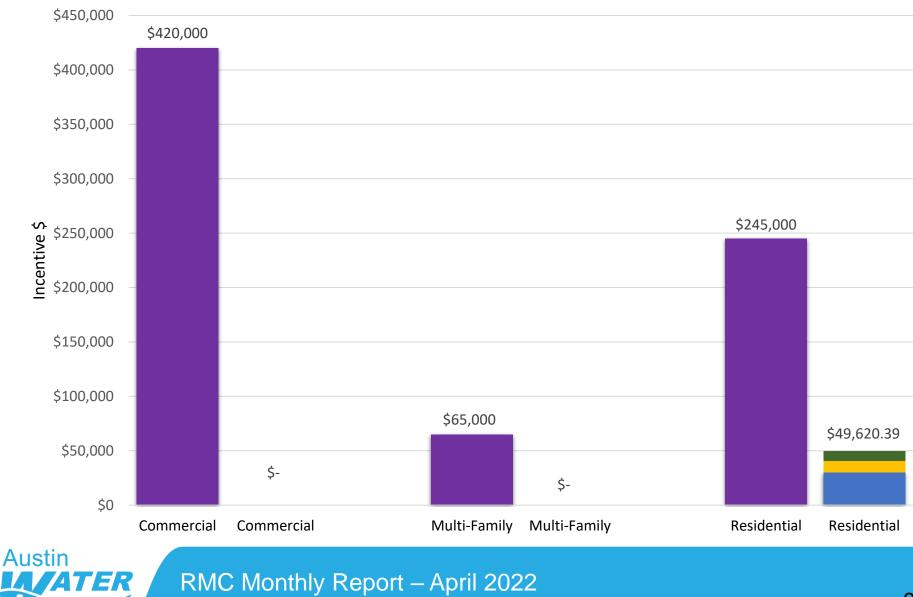
Commercial and Multifamily Program Participation, FY22 YTD



03

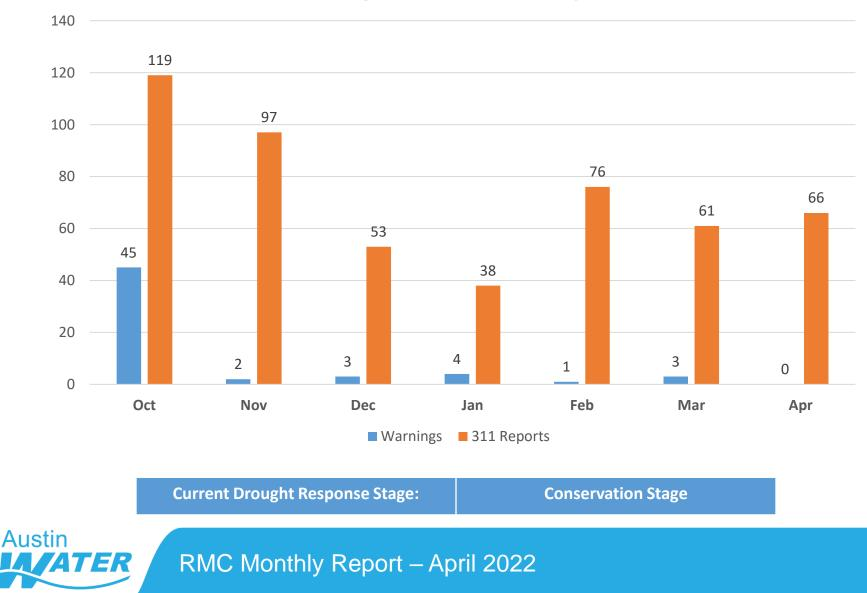
Rebates and Incentives Budget, FY22 YTD

■ FY22 Total Budget ■ Q1 ■ Q2 ■ Q3 ■ Q4

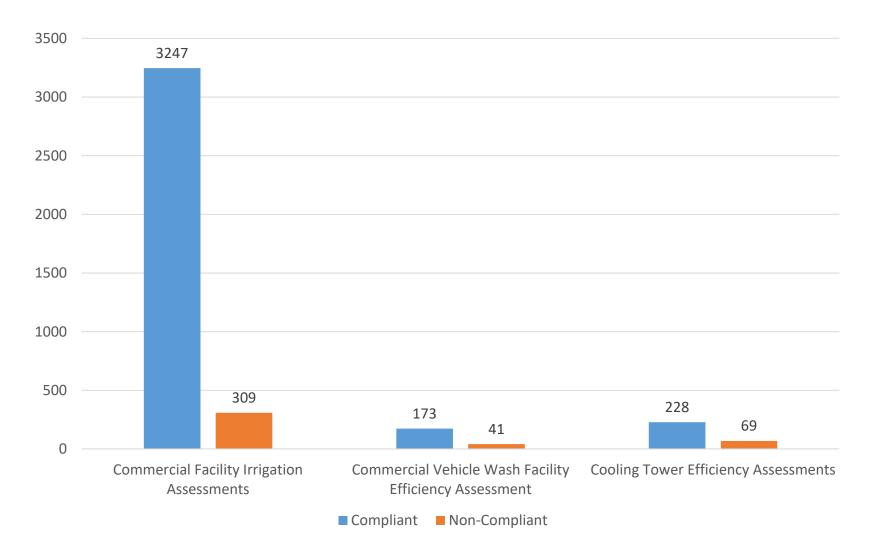


Water Waste/Watering Restrictions Enforcement Activity, FY22 YTD

Warnings Issued and 311 Reports

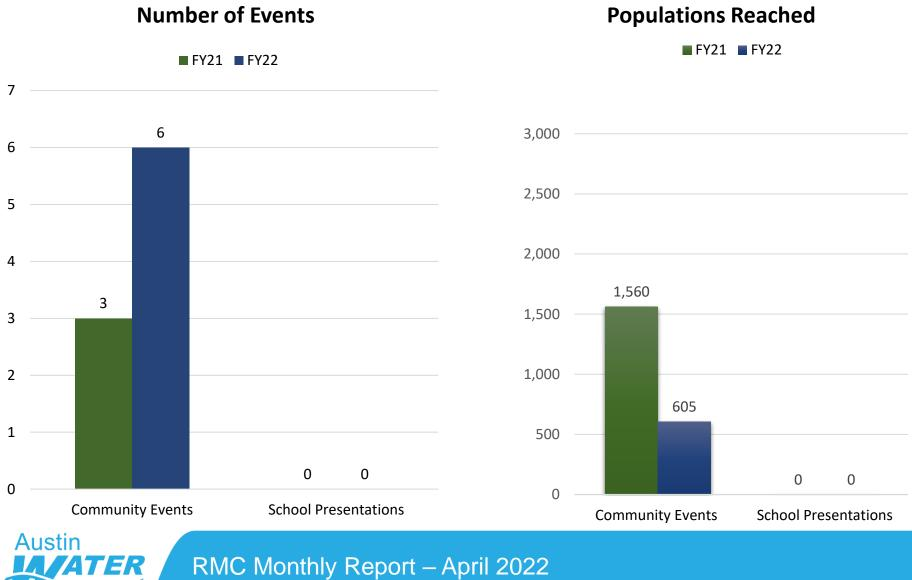


Regulated Compliance Program Activity, April 2022





Total Public Outreach Activity, FY22 YTD

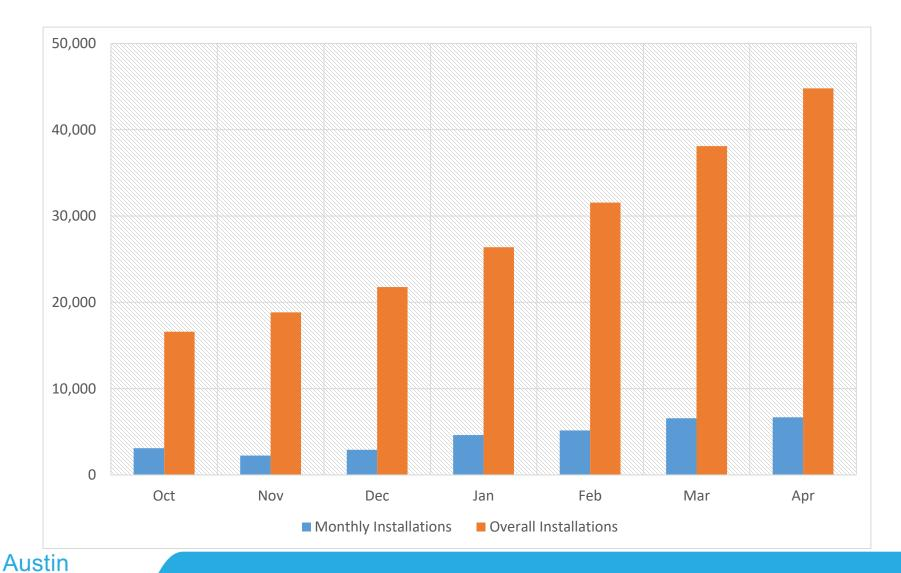


Total Social Media Activity, FY22 YTD

■ Oct ■ Nov ■ Dec ■ Jan ■ Feb ■ Mar ■ Apr 4,500,000 4,000,000 3,500,000 3,000,000 Number of Interactions 2,500,000 2,000,000 1,500,000 1,000,000 500,000 0 Facebook Twitter Instagram Monthly activity by platform

Austin

My ATX Water Meter (AMI) Installations, FY22 YTD



RMC Monthly Report – April 2022

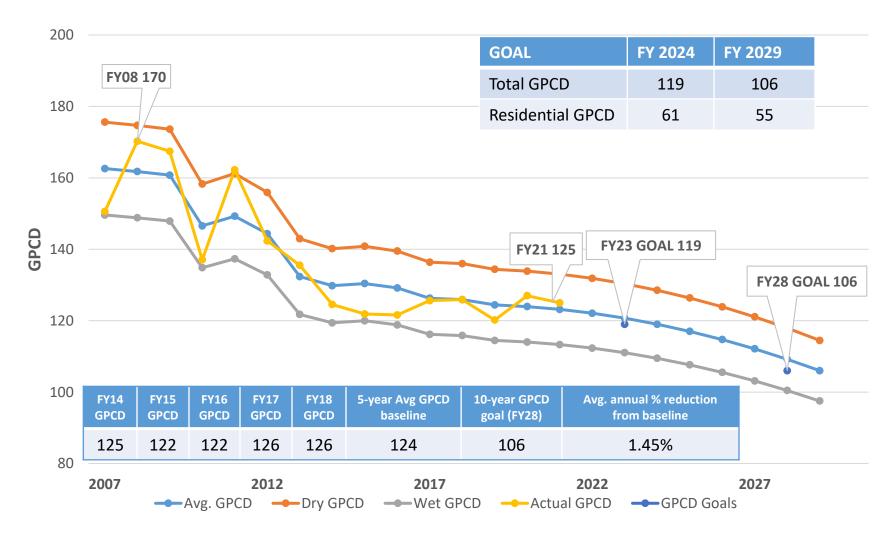
ER

Reclaimed Water Use

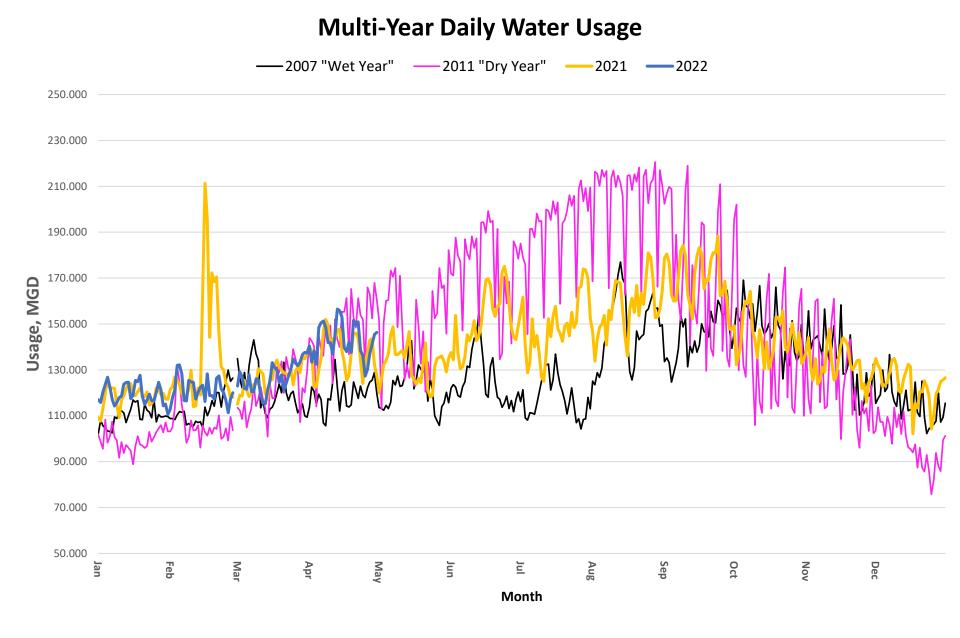




Water Use - Gallons Per Capita Per Day (GPCD)







RMC Monthly Report – April 2022

Austin

ER

System Water Loss

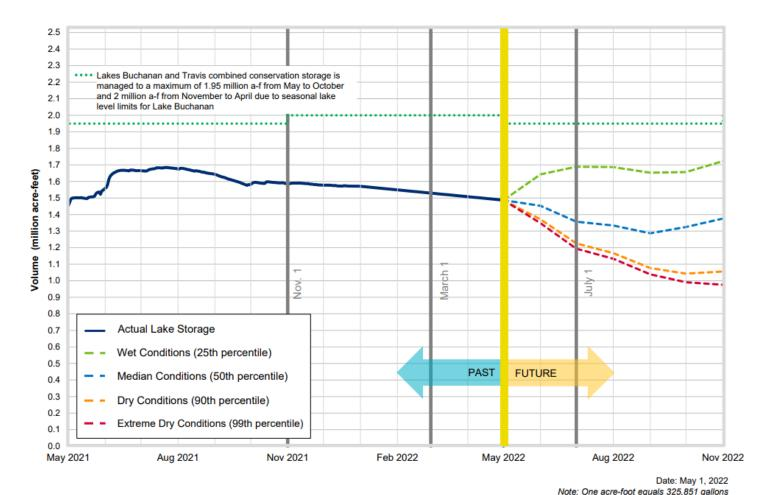
Historical Water Loss

Calendar Year (CY)	Gallons (billions)	Infrastructure Leakage Index (ILI)	Loss in Gallons Per Capita per Day (GPCD)	Percent of Total Water Pumped
2021	8.029	3.86	20	16.35%
2020	8.864	4.44	23	17.87%
2019	7.468	3.91	19	15.57%
2018	7.064	3.84	19.4	15.49%
2017	7.464	4.21	21	16.42%

Five & Ten-Year Water Loss Reduction Goals					
	Historic 5- year Average	Baseline	CY 2024 Goal	CY 2029 Goal	
Water Loss (GPCD)	18.9	19.3	11	11	
ILI	3.68	3.84	2.6	2.4	



Lakes Buchanan and Travis Total Combined Storage Projections



<u>City of Austin Drought</u> <u>Contingency Plan</u> <u>Drought Response</u> <u>Stage Triggers:</u>

Conservation Stage: Above 1.4 MAF

Stage I: 1.4 MAF

Stage II: 900,000 AF

Stage III: 600,000 AF

Emergency Response Stage IV: Catastrophic event including prolonged drought

Highland Lakes Storage summary as of May 4, 2022 Combined lake storage: 1.474 million acre feet Combined reservoir total: 73%

Austin

TER



Water Conservation Division City of Austin | Austin Water

