

## A Food Plan for Austin



# The Office of Sustainability







## About Us

#### Vision:

Austin is a thriving, equitable and ecologically resilient community.

#### Mission:

Protect and improve Austin's quality of life now and for future generations by leading efforts to achieve:

- Net Zero community wide gas emissions.
- A healthy and just local food system.
- A climate resilient and adaptive city.



## Programs

- Climate Change And Resilience
- Air Quality
- Austin Green Businesses
- Food Systems



### The Food Policy Team



#### **Edwin Marty**

#### Food Policy Manager

- Staff Liaison for the Austin Travis County Food Policy Board
- Provide strategic direction to the City of Austin to create a more equitable and sustainable food system
- Lead for the Office of Sustainability Food Policy team



#### Amanda Rohlich

#### Food Policy Advisor

- Food System Planning Support Values Based Food Procurement
- **Equity Action Planning**
- Food Justice Mini Grant

### The Food Policy Team



Emmie DiCicco

Graduate Food Policy Intern

- Food System Planning Support
- Food Justice Mini -Grant Program
- Disaster Food & Drinking Water Appendix



#### Sergio Torres

Food and Resilience Coordinator

- Food System Planning Support
- Food and City Plans Analysis
- Food Ambassadors

## Austin's Food System

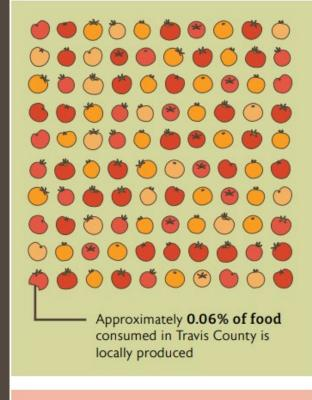


## What is a food system?

The Office of Sustainability defines the <u>food system</u> as an <u>interconnected network</u> that includes everything that happens with food —where and how it is grown, distributed and sold, consumed, and ideally recovered.




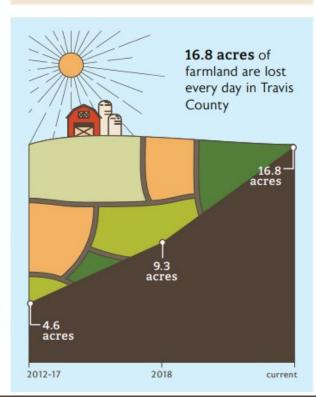
## Some Food for Thought



**1.24 million pounds** of food is wasted every day in Austin

Food is responsible for 21% of all greenhouse gas emissions created by everyone in our community





# Developing Austin's first ever Food Plan





## What is a Food Plan & why do we need on e?

- A Food Plan will set clear Goals and Strategies to move toward a more equitable, sustainable & resilient food system and provide a coordinating structure for all food related initiatives
  - The Food Plan build on several other initiatives made by the City to tackle food system issues.
- On June 2021 Austin City Council directed the City Manager to initiate a planning process



## What about disasters?

- Recent and ongoing crises have caused a spike in food insecurity and revealed inadequate preparation for expansive and culturally appropriate food distribution
- We are working with HSEM & other departments to develop a Disaster Food & Drinking Water Appendix
- Will include learnings from Winter
   Storm Uri, COVID-19,boil water notices,
   and other recent emergencies





## What about our infrastructure?


- The Food Supply Chain Vulnerability Analysis will identify issues that impact local food suppliers This will assess the ability of sectors of the food system to rebound after a disaster and identify strategies to decrease chronic vulnerabilities.
- The Food Supply Chain Vulnerability Analysis will also allow us to have a more complete picture of the needs as well as the capacity of our food system

# The State of the Food System 2022



### A Baseline Assessment

- Provides a brief history of the Austin Food System
- Will provide the foundation for the Food
   Plan
- Each section contains: Overview,
   Trends and Challenges, Policy Actions,
   Key Questions & Facts





### Food Production

#### Facts

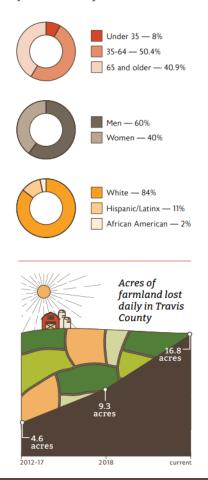
Approximately **0.06%** of food consumed in Travis County is produced locally.

Central Texas is home to 8,498 farms. Of these:

- 9 are urban farms
- 21 are certified Organic
- 13 claim regenerative practices
- 0 are Fair-Labor Certified

There are **13,647** people employed in farm labor in Central Texas.

#### Farm Labor Demographics for Travis County



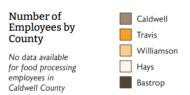


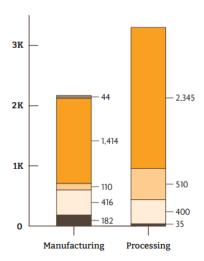
## Food Processing & Distribution



#### Food Manufactuing & Processing Employment

In Central Texas, **2,166** people are employed in **food manufacturing** and an additional **3,290** are employed in food processing.







### Food Markets & Retail

#### **Facts**

Central Texas has **25 Farmers Markets** and **18 <u>CSAs</u>**. Combined with farm stands, these services provide **\$7.7 million** in direct-to-consumer agriculture sales.

The gap between the total food purchased and the total food produced in Central Texas is \$2.3 billion.

#### \$2.3 billion



That's the equivalent of buying over 530 million gallons of milk.





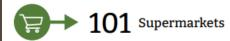
Based on May 2022 national pricing data from the USDA.



## Food Consumption & Access

#### **Facts**

Within Travis County there are:





The City of Austin's budget allocated \$3.3 million in 2021 for contracts to organizations working to address healthy food access.

**84.4%** of Travis County Residents do not meet daily fruit and vegetable intake recommendations.

Every year, **3.5 million metric tonnes** of greenhouse gas are emitted through food consumption in Austin. That's the equivalent of powering **681,011 homes** per year.

#### Food Insecurity in Travis County 14.4% of the population (176,880 people) in Travis County are food insecure. Nearly half (46%) of income-eligible people in Travis County are not enrolled in SNAP. The percentage of food insecurity is slightly higher among children. 15.2% of all children in Travis County (41,130 children) are food insecure. 67% of Austin ISD students were eligible for free or reduced-price lunch in 2019-2020. Nearly 1 in 3 college students experience food insecurity.



## Post Consumption & Food Waste

#### **Facts**

**1.24 million pounds** of food are wasted **every day** in the Austin Area.

Food wasted in Austin is responsible for **1.2** million metric tonnes of greenhouse gas emissions each year. That's the equivalent of using 1.4 million gallons of gasoline.

210,000 households have access to curbside composting in 2020, representing a 130% increase from 2018 (120,000).

From 2019-2021, **42.9 million pounds** of food was recovered for human consumption in Central Texas.

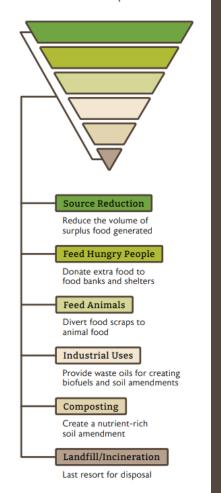
- 2019: 14.4M lbs.

2020: 14.7M lbs.

— **2021**: 13.8M lbs.

#### Food Recovery Heirarchy

From most to least preferred



Adapted from the EPA.

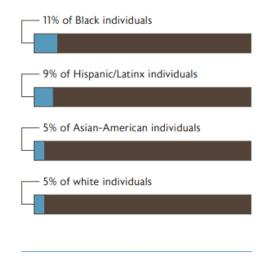


### **Food Justice**

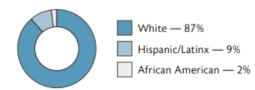
#### Facts

At the start of the COVID-19 pandemic, **60%** of **Hispanic/Latinx individuals** reported being food insecure compared to **24% of white** individuals in Austin.

Black individuals in Travis County are more likely to live in areas that face the **highest barriers** to food access.



Most farmers in Central Texas are white.



## Where we are now?



## Making a Food Plan

The Austin Food Plan

+

Emergency Food & Water Appendix

Community Advisory

Committee (CAC)

+

Food Supply Chain Vulnerability Analysis

#### Planning Team

- Consultant Team
- City and County Staff
- Austin Travis Food Policy Board
- Austin Travis Food Policy Working Group
- Executive Leadership Team

Issue Area Groups

#### Possible Issue Areas:

- Production
- Processing & Distribution
- Labor
- Markets & Access
- Post Consumption

Existing Work

 City Departments working with food related goals & strategies Community Food
Ambassadors

Connect with Community

**Public Meetings** 

 General Public and Community Input

## Making a Plan of Plans

### Methodology

We analyzed 13 strategic plans across the City of Austin where food plays a key role in their scope of work.

Analysis found 37 Goals, 102
Strategies, and 196 Activities related with Food Systems

- Austin Climate Equity Plan
- Our Parks Our Future
- Austin Public Health Strategic Plan 2020-2025
- Strategic Housing Blueprint
- Austin Strategic Direction 2023
- Imagine Austin Comprehensive Plan
- Austin Strategic Mobility Plan
- Watershed Strategic Plan
- Travis County Land, Water & Transportation Action Plan
- Community Health Improvement Plan CHA/CHIP
- Reimagining Public Safety
- AISD Sustainability Plan
- Austin Resource Recovery Master Plan



## Channeling Community Voices

#### Community Advisory Committee

 This process be led by a Community Advisory Committee (CAC)
 — The overseeing body of the food planning process, comprised of a blend of community members, and other food system stakeholders.

#### Issue Area Groups

The Issue Area Groups will be thematic working groups that will provide background information on an specific food system area based on the participants experience.



## Grounding Equity

#### **Equity Grounding Workshops:**

 Create a shared understanding of the impact of racism/colonization, as well as discuss food cultures and <u>traditions</u>.

#### Civic Engagement Workshops\*:

- Empower our community to participate in local Food Policy.

#### Food and Land Healing Circles\*:

- Safe space for BIPOC and non-white communities to share food goal priorities
- create accountability and transparency by sharing how these priorities are incorporated into the plan
- build relationships and trust in ongoing work; center lived expertise

## Community Engagement

From Extraction

To Co-Creation

#### Involve

Ensure community needs and assets are integrated into process & inform planning

Consult

Gather Input from the Community

#### Collaborate

Ensure community capacity to play a leadership role in implementation of decisions

#### Defer To

Foster democratic participation and equity by policing fill decision making in the hands of the community. Bridge divide between community and governance

Inform

Deny Access to decision -making processes

Ignore

Provide the community with relevant information

## Building Awareness

### Presentations to Boards & Commissions

- African American Resource Advisory Commission
- Asian American Quality of Life Advisory Commission
- Hispanic/Latino Quality of Life Resource Advisory Commission
- Parks and Recreation Board
- Joint Sustainability Committee
- Human Rights Commission
- Equity Action Team
- LGBTQ+ Quality of Life Advisory Commission
- Commission on Seniors
- Joint Inclusion Committee
- Commission for Women



## The Public Engagement Strategy

We are developing a Public Engagement & Empowerment Plan to address:

- A multilin gual approach focused on accessibility
- CAC Distribution and Outreach
- Creating Lasting Relationships with our Community
- Engaging Impacted Communities
- Power Structures within the planning Process & society
- Process Longevity and Participant Rotation

## Project Timeline



## Stay involved



## Regular Updates

Participate Food Planning!

Sign up for our <u>Food</u>
<u>Plan Interest Form</u> to stay in the loop!

Applications to Participate coming this Fall as well as more engagement opportunities!

Read the full State of the Food System 2022 report

here!

## Thank You!





