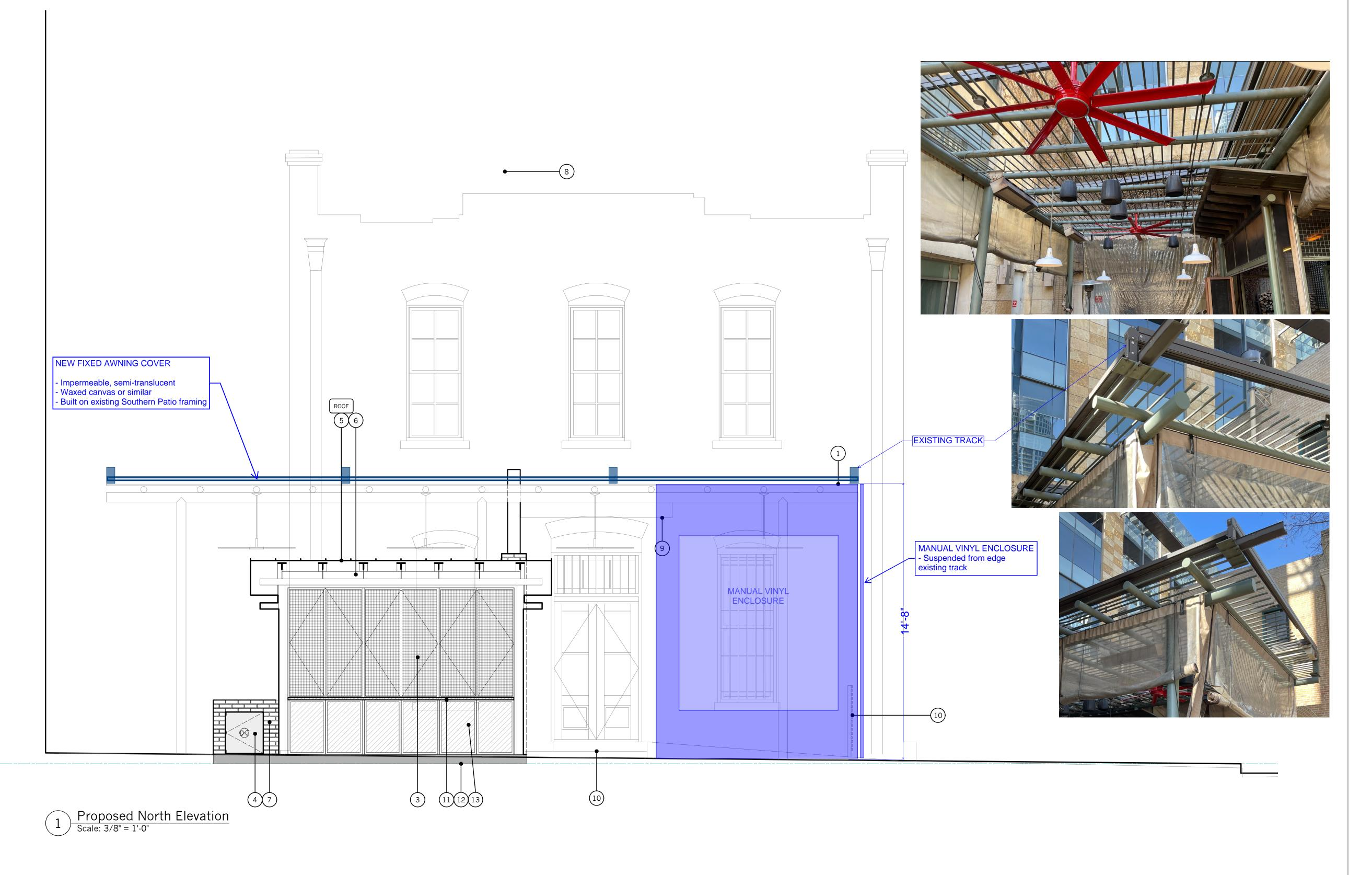


EXIT	WET LISTED EXIT & EMERGENCY
Manufacturer:	Lithonia
Product:	LHQM LED G HO SD
Color:	White
Letters:	Green
Options:	High Output Battery, Self-Diagnos

iostic





Elevation General Notes

- A. DO NOT SCALE THE DRAWINGS. If a specific dimension is not given, contact ARCHITECT for clarification.
 B. All dimensions are to face of finish, edge of awning, finish opening, or centerline of support. Contact ARCHITECT with any discrepancies.
- C. Contractor (GC) to field verify all existing dimensions prior to construction and/or installation of any equipment, accessories, etc.D. Keynotes located on this sheet are for this sheet only.
 - Reynoles located on this sheet are for this sheet only.

Elevation Keynotes

- 1. Existing patio cover above, non-combustable.
- 2. Existing stem mounted light fixture to remain.
- 3. New steel framed insect screen mesh enclosure. All doors self-closing.
- 4. Fire box. Fire Brick construction with steel plate access door.
- 5. New Standing Seam Metal Roof, Class-A, [ROOF]. Refer to Roof Plan for specification.
- 6. Steel framing, painted [PT-1].
- 7. Brick load-bearing wall [BRICK-1].
- 8. New smoker flue.
- 9. Existing overhang to remain. Does not touch Historic Building.
- 10. Existing fence, railings, stairs and ramp to remain.
- 11. Wood window ledge, [TEAK].
- 12. Concrete slab on-grade, integral color to match existing steps/ramp.
- 13. 1/4" Steel plate infill panel.



M G C

Magic Architecture PC 7712 Lazy Lane Austin, TX 78757 (512) 994·5782 email: scott@scottmagic.com

Project Title

Architecture

Lambert's Smoker Shed

410 W. 2nd Street, Patio Austin, Texas 78701

2018 April 24 Permit Set

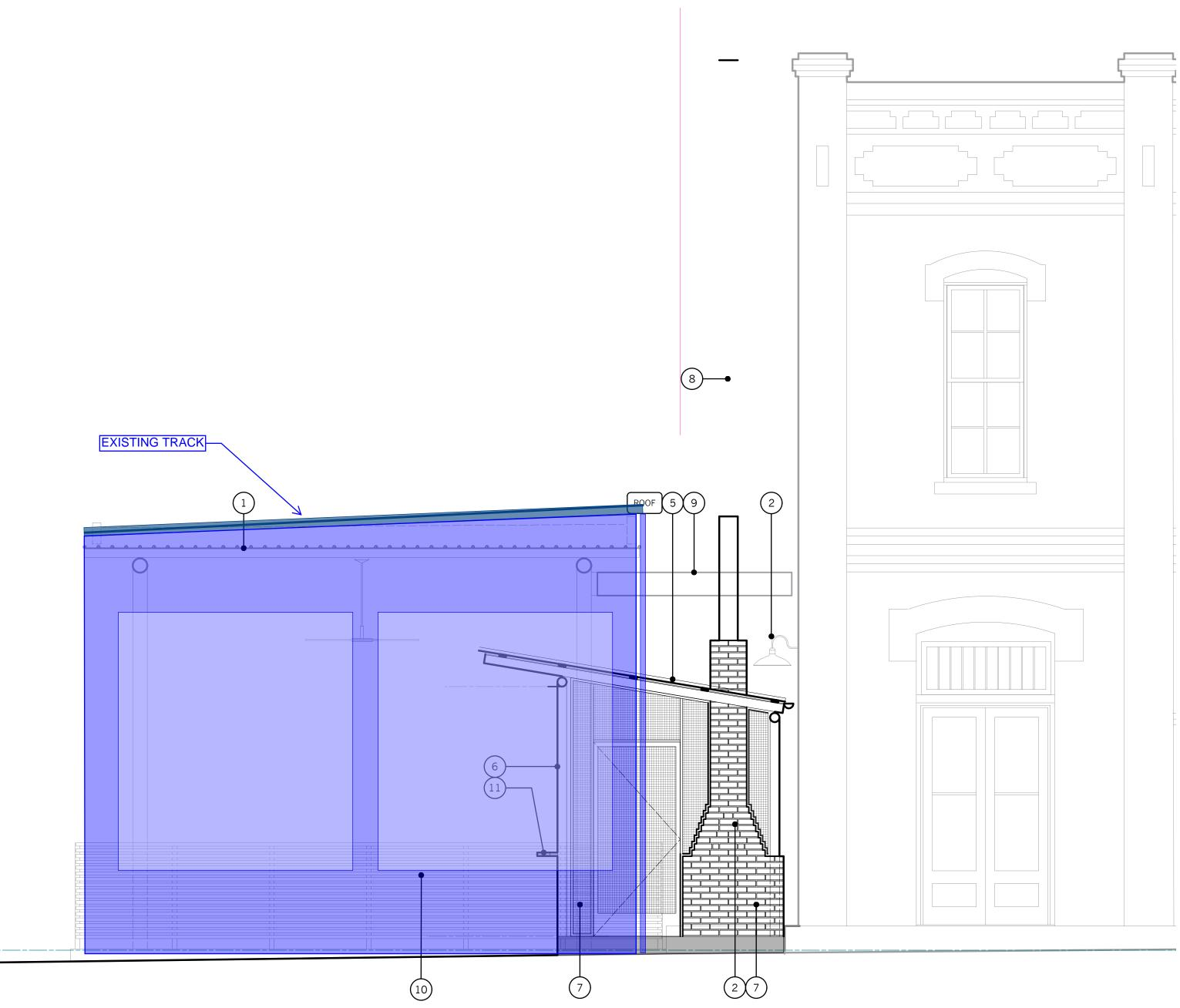
Issue

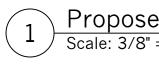
Sheet Title

Sheet Number

Proposed Elevation -North

A3.0





Elevation General Notes

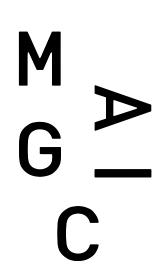
- A. DO NOT SCALE THE DRAWINGS. If a specific dimension is not given, contact ARCHITECT for clarification. All dimensions are to face of finish, edge of awning, finish opening, or centerline of support. Contact ARCHITECT with any discrepancies. Β.
- C. Contractor (GC) to field verify all existing dimensions prior to construction and/or installation of any equipment, accessories, etc.
- D. Keynotes located on this sheet are for this sheet only.

1 Proposed East Elevation [Guadalupe Street] Scale: 3/8" = 1'-0"

Elevation Keynotes

- 1. Existing patio cover above, non-combustable.
- 2. Existing stem mounted light fixture to remain.
- 3. New steel framed insect screen mesh enclosure. All doors self-closing.
- 4. Fire box. Fire Brick construction with steel plate access door.
- 5. New Standing Seam Metal Roof, Class-A. Refer to Roof Plan for specification.
- Steel framing, painted. 6.
- 7. Brick load-bearing wall.
- 8. New smoker flue.
- 9. Existing overhang to remain. Does not touch Historic Building.
- 10. Existing fence, railings, stairs and ramp to remain.
- 11. Wood window ledge.





Architecture

Magic Architecture PC 7712 Lazy Lane Austin, TX 78757 (512) 994-5782 email: scott@scottmagic.com

Project Title

Lambert's Smoker Shed

410 W. 2nd Street, Patio Austin, Texas 78701

Issue 2018 April 24 Permit Set

Sheet Title

Proposed Elevation -East

Sheet Number

A3.1