#### **Emergency Management Operations**

# City of Austin Office of Homeland Security & Emergency Management (HSEM)

Bill Wilson, HSEM Emergency Management Manager Robin Wiatrek, HSEM Emergency Plans Officer Senior





## Office of Homeland Security and Emergency Management

#### **VISION**

A disaster-prepared and resilient community.

#### **MISSION**

To serve as the coordinating focal point for preparedness, response, recovery, and education in any emergency or disaster that disrupts the community.



### Phases of a Disaster





## Future of Emergency Management

- This is not a political statement
  - Presidentially declared disasters are happening more frequently and with greater severity than earlier in my career
- How do we plan, prepare, and respond given what we know about how severe and frequent disasters have been recently?





#### Recent Disasters

- 2023 Winter Storm Mara
- 2021 Winter Storm Uri
- August 2020 Hurricane Laura
- 2020-2023 COVID-19 Pandemic
- October 2018 Boil Water Notice
- March-April 2018 Serial Bombings
- August 2017 Hurricane Harvey
- Special Events






# Austin Emergency Operations Plan

- Four types of plans:
  - Emergency OperationsPlan Basic Plan
  - Annexes
  - Special Operations Plans
  - Policies and Procedures

# Combined Transportation, Emergency & Communications Center (CTECC)





# Emergency<br/>Operations

- Austin-Travis County
   Emergency Operations Centers
   (A-TCEOC)
  - Multi-agency Coordination
  - Planned Events, VIP Visits,
     Disasters
  - Back-up EOC
  - EVOC
- HSEM Duty Officer



## Providing Service During a Disaster

- Each emergency is unique, and it impacts a segment of the population differently
- How we provide services must be in a hierarchy
  - Life Safety
  - Critical infrastructure
  - Community lifelines
  - Most vulnerable
  - General population



#### **Public Information**

It is critical for emergency personnel to be able to communicate to affected communities during public safety events, such as:

- Floods
- Wildfires
- Hazardous Materials
- Evacuations
- Food/Water Impacts & Distribution





#### **Partners**

- Our office has been 13 people We are the second smallest department in the City of Austin
- We rely heavily on an all hands and all community approach to disasters
- We cannot meet the needs of everyone in a disaster, but that's okay
- We are lucky to have incredible partners that dedicate themselves to helping during disasters

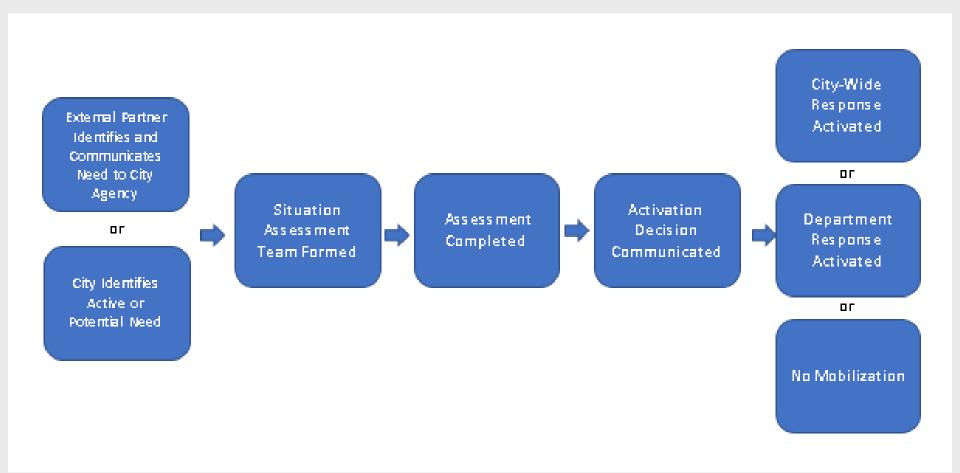


# Disaster Food Access & Drinking Water Appendix

- Supplement to City of Austin Emergency Operations Plan and Shelter & Mass Care Annex
- Adaptable and provides processes to various types of disasters with food and water resources that will be needed
- Activated for address emergency/disaster related food and drinking water needs

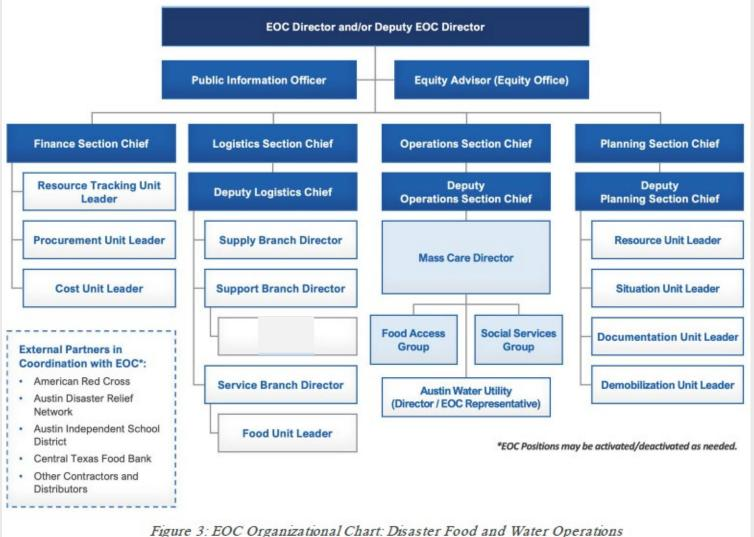


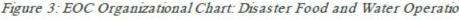
### Response Activation Process Overview





## **Example EOC Organizational Chart**







#### Potential Roles of External Partners

#### **PERPAREDNESS**

- Communicate significant concerns regarding food and water access due to an active or predicted disaster
- Increase organization's preparedness through emergency/continuity of operations planning and training initiatives
- Establish and maintain contracts, agreements, and/or MOUs with City agencies to formalize response roles

#### **OPERATIONS**

- Monitor and communicate community emergency food/water needs
- Participate in response coordination calls to provide updates, coordinate resources, and support equitable outcomes
- Provide emergency food/water, per organizational capacity:
- Source, prepare, and distribute food/water
- Provide on-site staffing
- Provide logistical support

#### DEMOBILIZATION

- Participate in after-action reviews to identify best practices and areas of improvement
- Incorporate any relevant lessons learned in organization's response plans
- Discuss organization's role in long term recovery
- Continue to build community, engage, and build preparedness



#### **HSEM Items**

- Hiring of HSEM Positions
  - Food Access Group
  - Mass Care Director/Coordinator

Mass Care Improvements

Travis County Engagement



### Community Preparedness

### Four Steps to Emergency Preparedness

- Make a plan
- Build a kit
- Know your neighbors
- Stay informed



#### Build a Kit

### make a basic emergency supply kit

- O Basic first aid kit, seven-day supply of medications/medical items
- Map(s) of the area
- Extra cash (suggested: \$200 in small bills)
- O Spare change of clothes
- Spare car/home key
- Family and emergency contact info (phone and email)
- O Pet supplies (collar, leash, tags, food, bowl)
- Copies of personal documents in watertight bag

- 1 gallon of water per person, per day (3-day supply)
- 3-day supply of non-perishable food, can opener
- Battery-powered or hand-crank radio (NOAA Weather Radio, if possible)
- O Cell phone, charger(s), flashlight, extra batteries
- Sanitation, personal hygiene items, blankets
- Wrench or plyer
- Other tools or equipment you may need







## Stay Informed

SIGN UP FOR EMERGENCY ALERTS IN YOUR NEIGHBORHOOD BY VOICE, TEXT OR EMAIL.







### Questions?



www.austintexas.gov/hsem

512-974-0450

hsemcommunications@austintexas.gov

