

Street Impact Fee — Biannual Update Impact Fee Advisory Committee | October 24, 2023





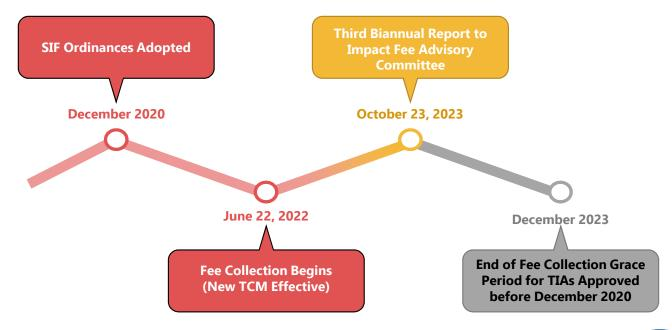
Biannual Update Overview

- SIF Program Timeline
- Fees Collected to Date
- Project Development Efforts
- Next Steps

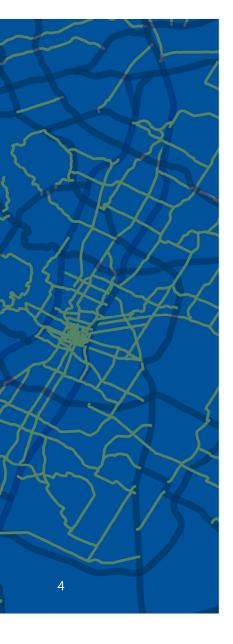




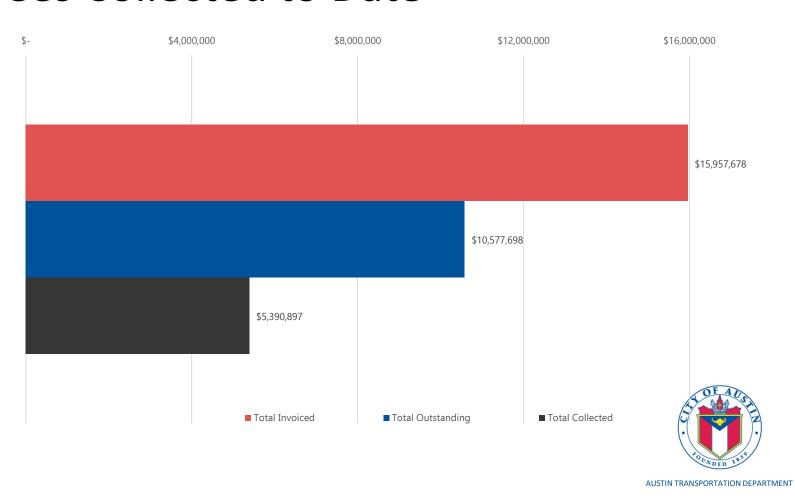
SIF Program Timeline







Fees Collected to Date



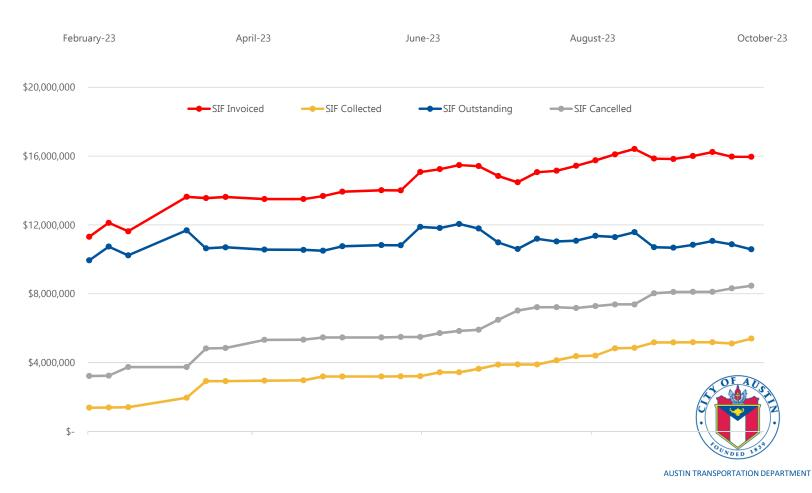


SIF Invoices and Collections Over Time





SIF Invoices and Collections Over Time





SIF Invoices and Collections Over Time

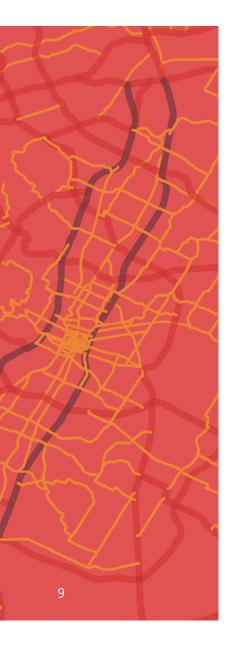
Date	Outstanding	Collected
February	\$9,937,986	\$1,372,635
April	\$10,564,013	\$2,944,247
June	\$11,879,964	\$3,204,175
August	\$11,360,781	\$4,401,283
Current	\$10,577,698	\$5,390,897



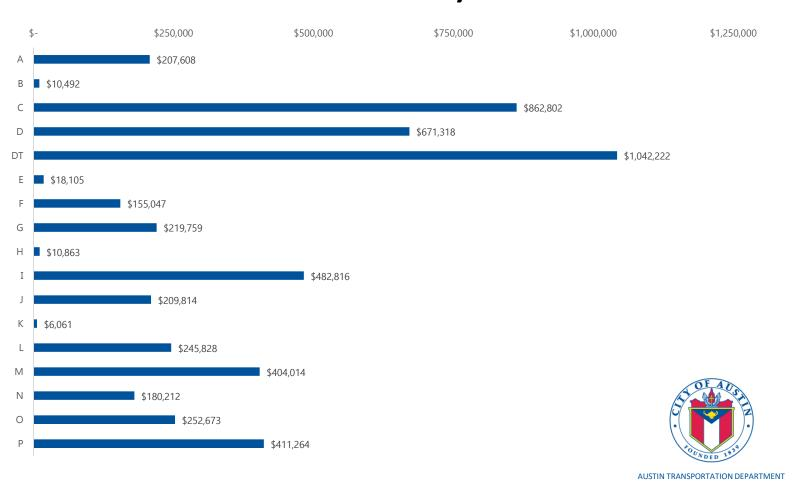


Fees Invoiced to Date by Service Area





Fees Collected to Date by Service Area



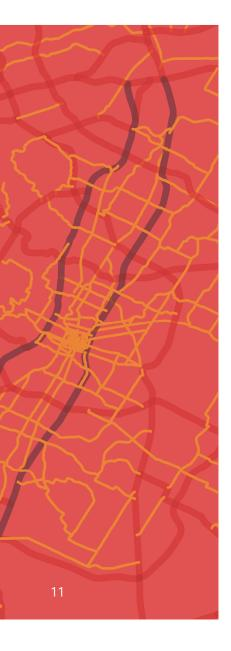


Fees Collected to Date by Service Area

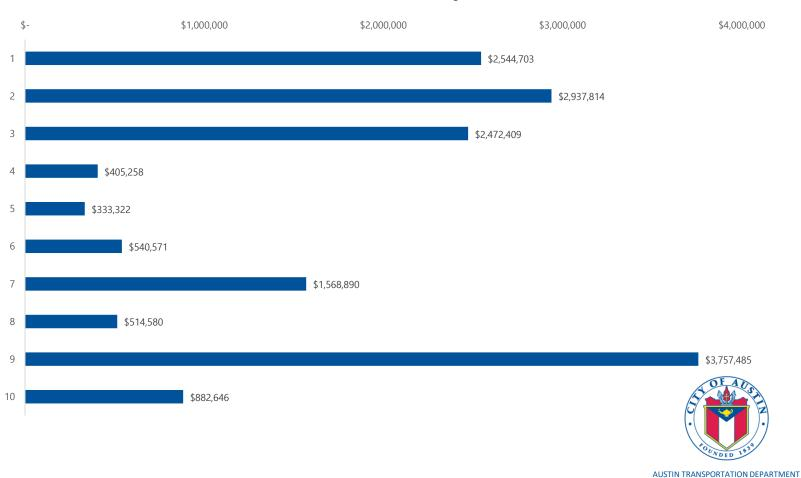
Service Area	Invoiced	Outstanding	Collected
Α	\$ 536,129.03	\$ 328,521.15 61%	\$ 207,607.88 39%
В	\$ 10,491.54	\$ - 0%	\$ 10,491.54 100%
С	\$ 862,802.34	\$ - 0%	\$ 862,802.34 100%
D	\$ 1,460,132.25	\$ 788,814.56 54%	\$ 671,317.69 46%
DT	\$ 2,929,771.91	\$ 1,887,550.27 64%	\$ 1,042,221.64 36%
Е	\$ 589,636.50	\$ 571,531.50 97%	\$ 18,105.00 3%
F	\$ 474,836.59	\$ 319,789.63 67%	\$ 155,046.96 33%
G	\$ 1,320,395.22	\$ 1,100,636.22 83%	\$ 219,759.00 17%
Н	\$ 14,484.00	\$ 3,621.00 25%	\$ 10,863.00 75%
1	\$ 744,199.97	\$ 261,383.50 35%	\$ 482,816.47 65%
J	\$ 1,627,807.26	\$ 1,417,992.78 87%	\$ 209,814.48 13%
K	\$ 13,302.50	\$ 7,242.00 54%	\$ 6,060.50 46%
L	\$ 864,580.61	\$ 618,752.31 72%	\$ 245,828.30 28%
М	\$ 504,898.36	\$ 100,884.56 20%	\$ 404,013.80 80%
N	\$ 1,651,554.58	\$ 1,482,260.19 90%	\$ 180,212.22 11%
0	\$ 1,844,434.40	\$ 1,591,761.80 86%	\$ 252,672.60 14%
Р	\$ 508,221.00	\$ 96,957.00 19%	\$ 411,264.00 81%
Total	\$ 15,957,678.06	\$ 10,577,698.47 66%	\$ 5,390,897.42 34%

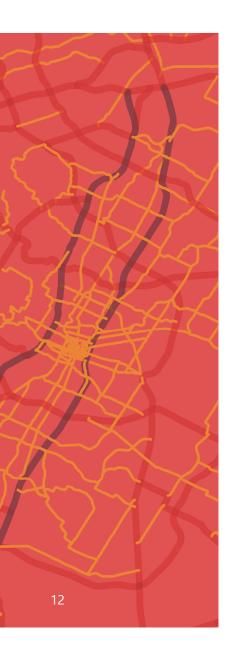


AUSTIN TRANSPORTATION DEPARTMENT

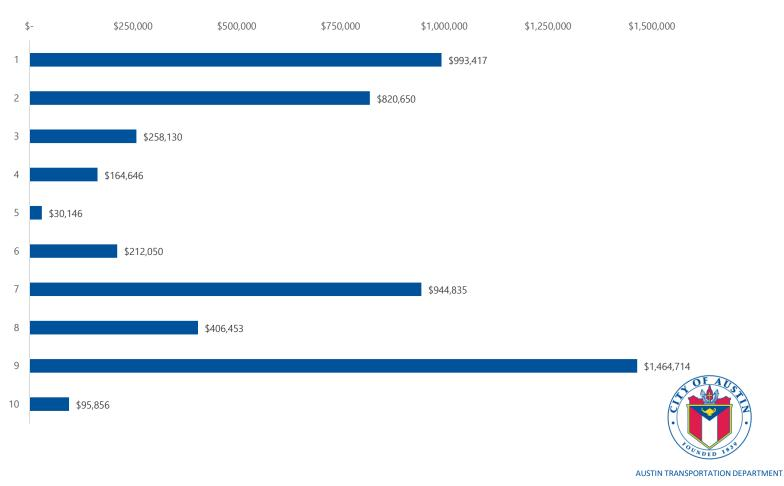


Fees Invoiced to Date by Council District





Fees Collected to Date by Council District





Fees Collected to Date by Council District

Council District	Invoiced	Outstanding	Collected
1	\$ 2,544,703.14	\$ 1,551,286.22 61%	\$ 993,416.92 39%
2	\$ 2,937,813.53	\$ 2,128,081.23 72%	\$ 820,650.13 28%
3	\$ 2,472,408.82	\$ 2,214,278.77 90%	\$ 258,130.05 10%
4	\$ 405,258.12	\$ 240,611.81 59%	\$ 164,646.31 41%
5	\$ 333,322.38	\$ 303,176.69 91%	\$ 30,145.69 9%
6	\$ 540,570.84	\$ 328,521.15 61%	\$ 212,049.69 39%
7	\$ 1,568,890.21	\$ 624,054.88 40%	\$ 944,835.33 60%
8	\$ 514,579.86	\$ 108,126.56 21%	\$ 406,453.30 79%
9	\$ 3,757,485.30	\$ 2,292,771.16 61%	\$ 1,464,714.14 39%
10	\$ 882,645.86	\$ 786,790.00 89%	\$ 95,855.86 11%
Total	\$ 15,957,678.06	\$ 10,577,698.47 66%	\$ 5,390,897.42 34%





Project Development Efforts

- Right-of-way schematics developed for 20+ projects
- Continued development of preferred cross-sections
- Evaluation of right-of-way constraints
- Project costs included in SIF study are underestimated
- Spending likely to begin in late 2024/2025






Next Steps

- Continue preliminary design for priority projects
- Continue to consult other programs and divisions on overlapping projects
- Update public-facing dashboard with fee collection information
- Update revenue projections based on better data
- Search for additional funding opportunities to serve these projects





Questions?

Street Impact Fee – Biannual Update





Resources

- Street Impact Fee Overview:
 <u>https://www.austintexas.gov/department/street</u>

 <u>-impact-fee</u>
- Project Development Overview: <u>https://www.austintexas.gov/page/transportation-project-development-program</u>
- Project Development Plan by Service Area: <u>https://storymaps.arcgis.com/collections/db73</u> <u>a35c4e3347be93fc09a4a8e3bd63</u>

