




Site Plan Review for Boat Docks











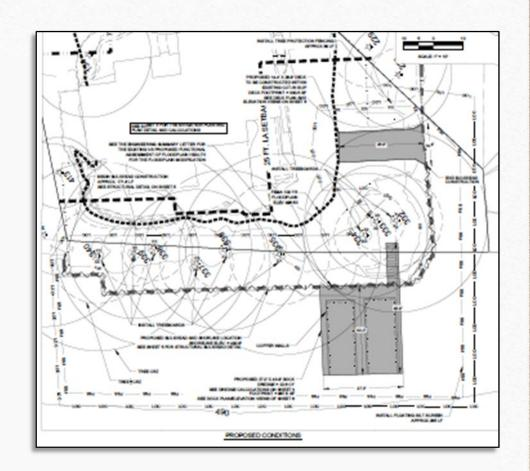
What Site Plan reviews...

• Site information

- Zoning and use
- Plat
- Size of the lot

Setbacks

- 10' from adjacent property line
- 75' or 25' if platted prior to April 22, 1982 or lot less than 200' deep.
- bulkhead, retaining wall, dock, non-mechanized pedestrian access facility, or marina










Structure Information

- Square footage A maximum of 1,200 sq. ft.
- Dock height 30 ft.
- Extension into the lake 30 ft.
- Navigational safety light at furthest extension
- Maximum of 20% of the shoreline in width
- Allowed up to 2 motorboats
- Must be at least 66% open on all sides.
- Allowed 48 sq. ft. of storage space.
- Cluster docks allowed 600 sq. ft. for each unit











Non-complying Structures

- Removal of no more than 50% of walls and supporting structures
- Replacement or repair of structural elements including framing.
- Damaged or destroyed structures may be restore a non-complying dock to its original footprint within 12 months
 - Evidence of original foot print
 - Insurance claim for structure











Thank You!

Clarissa Davis

Clarissa.Davis@austinrtexas.gov

(512)974-1423



